

PO Box 65 108 E. Front Street Lillington, NC 27546

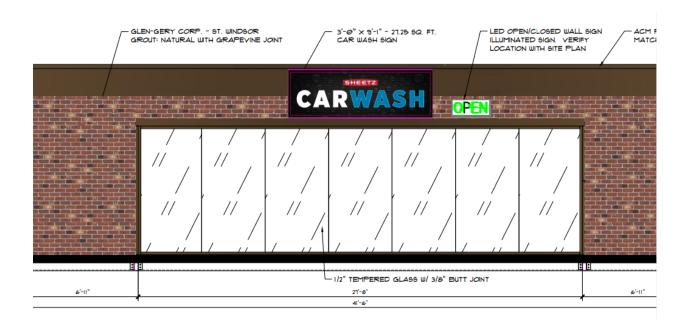
Emington, 110 275 10	
Ph: (910) 893-7525 opt. 4	
Fax: (910) 814-6459	
rax. (910) 614-0439	

Date of Submittal	Application Number			Applicant			Landowner		
Revised Plans submitted 5/19/2021		SIGN2105-0005		Commercial Permit Expediting, LLC			PTM LP		
Contact Person	Jennif	Jennifer Bardescheski		Contact Number			919-395-6959		
Sign Location		rner of NC HWY 87 N		PIN Number			9594-26-1847.000		
	and Saw	yer Rd. , Came	eron				7574-20-1047.000		
Proposed Sign									
Type		Dimensions		ation / S	etbacks		Illumination		
⊠ Wall	Width: 9'-1"  Length:								
☐ Ground			Front Elevation				□ None		
☐ Monument						External			
☐ Directory									
☐ Outdoor		3' 0"				<ul><li>Electonic Message</li></ul>			
Advertising	Tota	al Sa. Et							
		Total Sq. Ft. <b>27.25</b>							
Total Length of	Front Elevation						Less Than 1 Acre		
Wall		41' 6"		Total Size of Project / Parce		el	⊠ Greater Than 1 Acre		
Total Sq. Ft.		NA		Pole	Pole Style M		rial <b>NA</b>		
Electronic Message	Electronic Message Display		Ground Sign Encasement		Width <b>NA</b>				
Current Signage									
Current	Current Curren		<u>_</u>		en	Distance Between			
Wall Signs		Ground Signs		S	Signs On Property		Outdoor Advertising Signs		
0		0							
Reviewed B	Date	of Review	7		Rev	view Results			
SA		Final review 5/21/202		2021	⊠ A	pprove	d Denied		

See sign plan below.

Comments

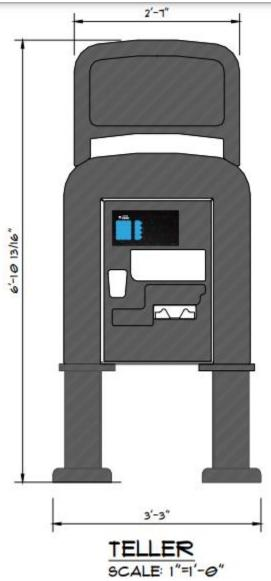
#### **Sign Illustrations**

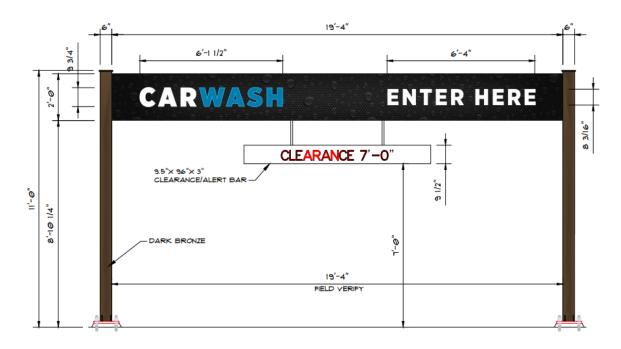


## ZONING REVIEW NOT REQUIRED FOR SIGNS BELOW

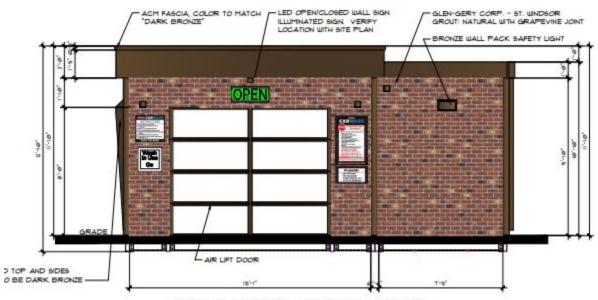












RIGHT ELEVATION (ENTRANCE)
9CALE: 1/4"=1'-0"