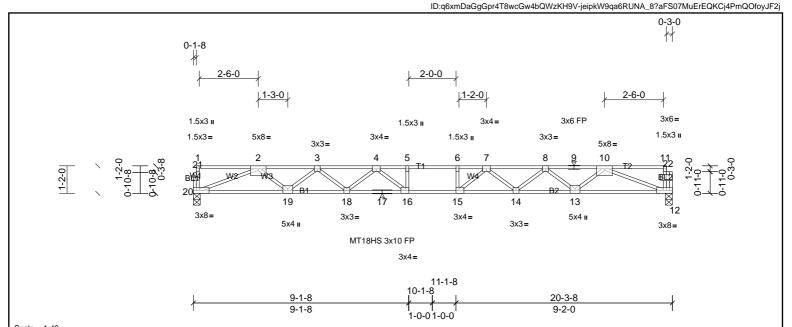


Run: 8.81 S Sep 13 2024 Print: 8.810 S Sep 13 2024 MiTek Industries, Inc. Thu Nov 14 15:04:32



Dieta Offi		
Scale =	1:49	

riate Offsets (X, 1).	[12.0-5-0,Eu	gej, [13.0-1-0,Lugej, [1	0.0-1-0,Eugej									
Loading	(psf)	Spacing	2-0-0	CSI		DEFL	in	(loc)	l/defl	L/d	PLATES	GRIP
TCLL	40.0	Plate Grip DOL	1.00	TC	0.76	Vert(LL)	-0.46	15-16	>527	480	MT18HS	244/190
TCDL	10.0	Lumber DOL	1.00	BC	0.65	Vert(CT)	-0.63	15-16	>383	360	MT20	244/190
BCLL	0.0	Rep Stress Incr	YES	WB	0.73	Horz(CT)	0.10	12	n/a	n/a		
BCDL	5.0	Code	IRC2015/TPI2014	Matrix-SH							Weight: 100 lb	FT = 20%F, 12%E

LUMBER BRACING

TOP CHORD 2x4 SP No.1(flat) TOP CHORD Structural wood sheathing directly applied or 4-11-5 oc purlins, except end BOT CHORD 2x4 SP SS(flat)

BOT CHORD Rigid ceiling directly applied or 10-0-0 oc bracing. 2x4 SP No.3(flat) WEBS

OTHERS 2x4 SP No.3(flat)

REACTIONS (lb/size) 12=1086/0-3-8, (min. 0-1-8), 20=1093/0-3-8, (min. 0-1-8)

[12:0-3-8 Edge] [15:0-1-8 Edge] [16:0-1-8 Edge]

FORCES (lb) - Max. Comp./Max. Ten. - All forces 250 (lb) or less except when shown. TOP CHORD

2-3=-3267/0, 3-4=-4529/0, 4-5=-5213/0, 5-6=-5213/0, 6-7=-5213/0, 7-8=-4551/0, 8-9=-3307/0, 9-10=-3307/0 **BOT CHORD**

 $19-20=0/2442,\ 18-19=0/4050,\ 17-18=0/4980,\ 16-17=0/4980,\ 15-16=0/5213,\ 14-15=0/4996,\ 13-14=0/4081,\ 12-13=0/2489$

WEBS $5-16=-309/11,\ 6-15=-319/20,\ 2-20=-2620/0,\ 2-19=0/1074,\ 3-19=-1019/0,\ 3-18=0/624,\ 4-18=-588/0,\ 4-16=-151/704,\ 10-12=-2656/0,\ 10-13=0/1064,\ 8-13=-1008/0,\ 8-14=0/612,\ 10-12=-2620/0,\ 10-13=0/1064,\ 10-12=-2620/0,\ 10-12$

7-14=-579/0, 7-15=-161/695

NOTES

- Unbalanced floor live loads have been considered for this design.
- 2) All plates are MT20 plates unless otherwise indicated.
- 3) This truss is designed in accordance with the 2015 International Residential Code sections R502.11.1 and R802.10.2 and referenced standard ANSI/ TPI 1.
- 4) Recommend 2x6 strongbacks, on edge, spaced at 10-00-00 oc and fastened to each truss with 3-10d (0.131" X 3") nails. Strongbacks to be attached to walls at their outer ends or restrained by other means.

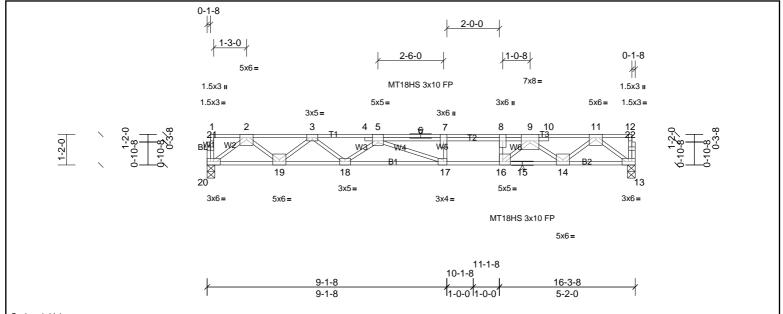




Page: 1



Run: 8.81 S Sep 13 2024 Print: 8.810 S Sep 13 2024 MiTek Industries, Inc. Thu Nov 14 15:04:33 Page: 1
ID:q6xmDaGgGpr4T8wcGw4bQWzKH9V-BrGBys9SLPZL?KZLZImhZLv3YFYI3ddDeQAyBEyJF2i



Scale = 1:44.1

Plate Offsets (X, Y):	[5:0-2-6,Edg	jej, [8:0-3-0,⊑agej, [16:0	J-1-6,⊑agej, [17:0-1-6,⊑age]									
Loading	(psf)	Spacing	2-0-0	CSI		DEFL	in	(loc)	l/defl	L/d	PLATES	GRIP
TCLL	40.0	Plate Grip DOL	1.00	TC	0.72	Vert(LL)	-0.21	17-18	>923	480	MT18HS	244/190
TCDL	30.0	Lumber DOL	1.00	BC	0.81	Vert(CT)	-0.46	17-18	>422	360	MT20	244/190
BCLL	0.0	Rep Stress Incr	NO	WB	0.88	Horz(CT)	0.07	13	n/a	n/a		
BCDL	5.0	Code	IRC2015/TPI2014	Matrix-SH						1	Weight: 90 lb	FT = 20%F, 12%E

LUMBER BRACING

[E:0.2.0 Edga] [0:0.2.0 Edga] [16:0.1.0 Edga] [17:0.1.0 Edga]

TOP CHORD 2x4 SP SS(flat)

TOP CHORD Structural wood sheathing directly applied or 5-7-14 oc purlins, except end

BOT CHORD 2x4 SP SS(flat) Ver

WEBS 2x4 SP No.3(flat) BOT CHORD Rigid ceiling directly applied or 10-0-0 oc bracing.
OTHERS 2x4 SP No.3(flat)

REACTIONS (lb/size) 13=1322/0-3-8, (min. 0-1-8), 20=1294/0-3-8, (min. 0-1-8)

FORCES ((b) - Max. Comp./Max. Ten. - All forces 250 ((b) or less except when shown.

TOP CHORD 2-3=-2720/0. 3-4=-4533/0. 4-5=-4531/0. 5-6=-5301/0. 6-7=-5301/0. 7-8=-5301/0.

TOP CHORD 2-3=-2720/0, 3-4=-4533/0, 4-5=-4531/0, 5-6=-5301/0, 6-7=-5301/0, 7-8=-5301/0, 8-9=-5301/0, 9-10=-2814/0, 10-11=-2807/0 BOT CHORD 19-20=0/1631, 18-19=0/3789, 17-18=0/5255, 16-17=0/5301, 15-16=0/4057, 14-15=0/4057, 13-14=0/1644

WEBS 8-16=-1106/0, 2-20=-2042/0, 2-19=0/1418, 3-19=-1392/0, 3-18=0/969, 5-18=-916/0, 5-17=-199/508, 11-13=-2058/0, 11-14=0/1513, 9-14=-1588/0, 9-16=0/1840

NOTES

- 1) Unbalanced floor live loads have been considered for this design.
- 2) All plates are MT20 plates unless otherwise indicated.
- 3) This truss is designed in accordance with the 2015 International Residential Code sections R502.11.1 and R802.10.2 and referenced standard ANSI/
- 4) Load case(s) 1 has/have been modified. Building designer must review loads to verify that they are correct for the intended use of this truss.
- 5) Recommend 2x6 strongbacks, on edge, spaced at 10-00-00 oc and fastened to each truss with 3-10d (0.131" X 3") nails. Strongbacks to be attached to walls at their outer ends or restrained by other means.

LOAD CASE(S) Standard

1) Dead + Floor Live (balanced): Lumber Increase=1.00, Plate Increase=1.00

Uniform Loads (lb/ft)

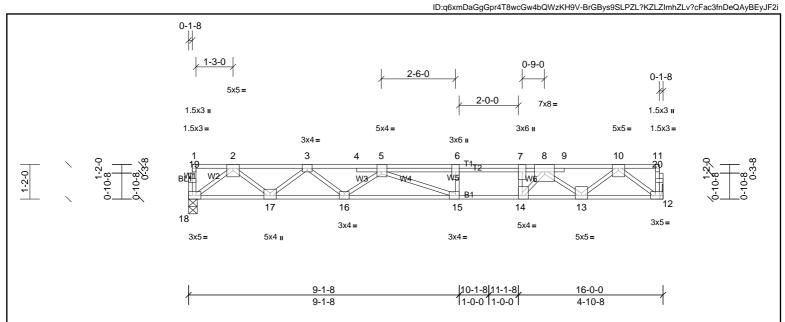
Vert: 13-20=-10, 1-4=-140, 4-9=-176, 9-12=-140







Run: 8.81 S Sep 13 2024 Print: 8.810 S Sep 13 2024 MiTek Industries, Inc. Thu Nov 14 15:04:33



Scale = 1:39

Plate Offsets (X, Y):	[5:0-1-12,Edge], [7:0-3-0,Edge], [12:0-2-0,Edge], [14:0-1-8,Edge], [15:0-1-8,Edge], [18:0-2-0,Edge]

Loading	(psf)	Spacing	2-0-0	CSI	l	DEFL	in	(loc)	I/defI	L/d	PLATES	GRIP
TCLL	40.0	Plate Grip DOL	1.00	TC	0.97	Vert(LL)	-0.22	15-16	>844	480	MT20	244/190
TCDL	10.0	Lumber DOL	1.00	BC	0.66	Vert(CT)	-0.39	15-16	>488	360		
BCLL	0.0	Rep Stress Incr	NO	WB	0.74	Horz(CT)	0.06	12	n/a	n/a		
BCDL	5.0	Code	IRC2015/TPI2014	Matrix-SH	l						Weight: 89 lb	FT = 20%F, 12%E

LUMBER **BRACING**

TOP CHORD 2x4 SP No.2(flat) TOP CHORD Structural wood sheathing directly applied or 4-9-4 oc purlins, except end BOT CHORD 2x4 SP SS(flat)

BOT CHORD Rigid ceiling directly applied or 10-0-0 oc bracing. 2x4 SP No.3(flat) WEBS

OTHERS 2x4 SP No.3(flat) REACTIONS (lb/size) 12=1000/ Mechanical, (min. 0-1-8), 18=973/0-3-8, (min. 0-1-8)

FORCES (lb) - Max. Comp./Max. Ten. - All forces 250 (lb) or less except when shown.

TOP CHORD 2-3=-2055/0, 3-4=-3470/0, 4-5=-3477/0, 5-6=-3974/0, 6-7=-3974/0, 7-8=-3974/0, 8-9=-2140/0, 9-10=-2136/0

BOT CHORD $17 - 18 = 0/1227,\ 16 - 17 = 0/2864,\ 15 - 16 = 0/4043,\ 14 - 15 = 0/3974,\ 13 - 14 = 0/3110,\ 12 - 13 = 0/1241$

WEBS $7-14=-1071/0,\ 2-18=-1537/0,\ 2-17=0/1078,\ 3-17=-1053/0,\ 3-16=0/789,\ 5-16=-728/0,\ 5-15=-296/415,\ 10-12=-1553/0,\ 10-13=0/1166,\ 8-13=-1237/0,\ 8-14=0/1550/0,\ 10-13=0/1166,\ 8-13=-1237/0,\ 8-14=0/155/0,\ 10-13=0/1166,\ 10-13$

NOTES

- 1) Unbalanced floor live loads have been considered for this design.
- 2) This truss is designed in accordance with the 2015 International Residential Code sections R502.11.1 and R802.10.2 and referenced standard ANSI/
- 3) Load case(s) 1 has/have been modified. Building designer must review loads to verify that they are correct for the intended use of this truss.
- 4) Recommend 2x6 strongbacks, on edge, spaced at 10-00-00 oc and fastened to each truss with 3-10d (0.131" X 3") nails. Strongbacks to be attached

to walls at their outer ends or restrained by other means.

LOAD CASE(S) Standard

1) Dead + Floor Live (balanced): Lumber Increase=1.00, Plate Increase=1.00

Uniform Loads (lb/ft)

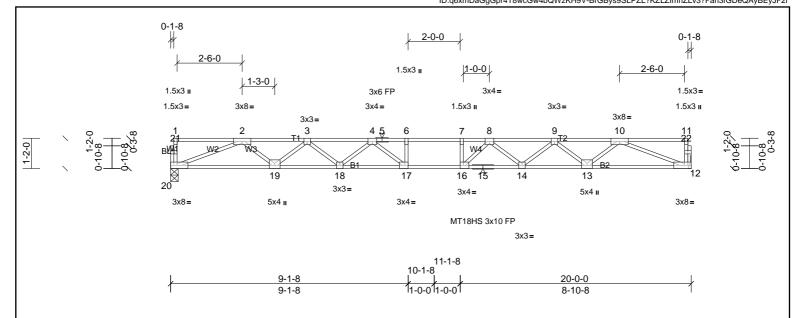
Vert: 12-18=-10, 1-4=-100, 4-8=-140, 8-11=-100







Run: 8.81 S Sep 13 2024 Print: 8.810 S Sep 13 2024 MiTek Industries, Inc. Thu Nov 14 15:04:33 Page: 1 ID:q6xmDaGgGpr4T8wcGw4bQWzKH9V-BrGBys9SLPZL?KZLZImhZLv3?Fah3fGDeQAyBEyJF2indfarfine and the compact of the co



Scale = 1:44.5

Plate Offsets (X, Y):	[16:0-1-8,E0	gej, [17:0-1-8,Eagej										
Loading	(psf)	Spacing	2-0-0	CSI		DEFL	in	(loc)	l/defl	L/d	PLATES	GRIP
TCLL	40.0	Plate Grip DOL	1.00	TC	0.76	Vert(LL)	-0.44	16-17	>543	480	MT18HS	244/190
TCDL	10.0	Lumber DOL	1.00	BC	0.65	Vert(CT)	-0.60	16-17	>395	360	MT20	244/190
BCLL	0.0	Rep Stress Incr	YES	WB	0.71	Horz(CT)	0.09	12	n/a	n/a		
BCDL	5.0	Code	IRC2015/TPI2014	Matrix-SH							Weight: 97 lb	FT = 20%F, 12%E

LUMBER **BRACING**

TOP CHORD 2x4 SP No.1(flat) TOP CHORD BOT CHORD 2x4 SP SS(flat)

BOT CHORD Rigid ceiling directly applied or 10-0-0 oc bracing. 2x4 SP No.3(flat) WEBS

2x4 SP No.3(flat) REACTIONS (lb/size) 12=1080/ Mechanical, (min. 0-1-8), 20=1080/0-3-8, (min. 0-1-8)

FORCES (lb) - Max. Comp./Max. Ten. - All forces 250 (lb) or less except when shown. TOP CHORD 2-3=-3220/0, 3-4=-4454/0, 4-5=-5093/0, 5-6=-5093/0, 6-7=-5093/0, 7-8=-5093/0, 8-9=-4449/0, 9-10=-3221/0

BOT CHORD $19-20=0/2411,\ 18-19=0/3988,\ 17-18=0/4888,\ 16-17=0/5093,\ 15-16=0/4891,\ 14-15=0/4891,\ 13-14=0/3987,\ 12-13=0/2411$

WEBS 6-17 = -297/18, 7-16 = -345/32, 2-20 = -2587/0, 10-13 = 0/1055, 9-13 = -997/0, 9-14 = 0/601, 10-12 = -2587/0, 10-13 = 0/1055, 9-13 = -997/0, 9-14 = 0/601, 10-12 = -2587/0, 10-13 = 0/1055,

8-14=-579/0, 8-16=-159/686

NOTES

OTHERS

- Unbalanced floor live loads have been considered for this design.
- 2) All plates are MT20 plates unless otherwise indicated.
- 3) This truss is designed in accordance with the 2015 International Residential Code sections R502.11.1 and R802.10.2 and referenced standard ANSI/ TPI 1.
- 4) Recommend 2x6 strongbacks, on edge, spaced at 10-00-00 oc and fastened to each truss with 3-10d (0.131" X 3") nails. Strongbacks to be attached to walls at their outer ends or restrained by other means.

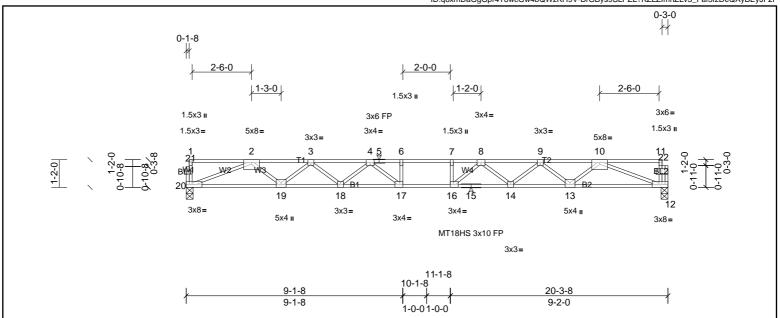


Structural wood sheathing directly applied or 5-0-15 oc purlins, except end





Run: 8.81 S Sep 13 2024 Print: 8.810 S Sep 13 2024 MiTek Industries, Inc. Thu Nov 14 15:04:33 Page: 1
ID:q6xmDaGgGpr4T8wcGw4bQWzKH9V-BrGBys9SLPZL?KZLZImhZLv3_Faf3fzDeQAyBEyJF2i



Scale = 1:48.8

Plate Offsets (X, Y):	[12:0-3-8,Ed	ge], [16:0-1-8,Edge], [17:0-1-8,Edge]									
Loading	(psf)	Spacing	2-0-0	CSI		DEFL	in	(loc)	l/defl	L/d	PLATES	GRIP
TCLL	40.0	Plate Grip DOL	1.00	TC	0.76	Vert(LL)	-0.46	16-17	>527	480	MT18HS	244/190
TCDL	10.0	Lumber DOL	1.00	BC	0.65	Vert(CT)	-0.63	16-17	>383	360	MT20	244/190
BCLL	0.0	Rep Stress Incr	YES	WB	0.73	Horz(CT)	0.10	12	n/a	n/a		
BCDL	5.0	Code	IRC2015/TPI2014	Matrix-SH							Weight: 100 lb	FT = 20%F, 12%E

LUMBER BRACING

TOP CHORD 2x4 SP No.1(flat) TOP CHORD Structural wood sheathing directly applied or 4-11-5 oc purlins, except end verticals.

WEBS 2x4 SP No.3(flat)
OTHERS 2x4 SP No.3(flat)
BOT CHORD Rigid ceiling directly applied or 10-0-0 oc bracing.

REACTIONS (lb/size) 12=1086/0-3-8, (min. 0-1-8), 20=1093/0-3-8, (min. 0-1-8)

FORCES (lb) - Max. Comp./Max. Ten. - All forces 250 (lb) or less except when shown.

TOP CHORD 2-3-3267/0, 3-4-4529/0, 4-5-5213/0, 5-6-5213/0, 6-7-5213/0, 7-8-5213/0, 8-9-4551/0, 9-10-3307/0

BOT CHORD 19-20=0/2442, 18-19=0/4050, 17-18=0/4980, 16-17=0/5213, 15-16=0/4996, 14-15=0/4996, 13-14=0/4081, 12-13=0/2489

WEBS 6-17=-309/11, 7-16=-319/20, 2-20=-2620/0, 2-19=0/1074, 3-19=-1019/0, 3-18=0/624, 4-18=-588/0, 4-17=-151/704, 10-12=-2656/0, 10-13=0/1064, 9-13=-1008/0, 9-14=0/612, 10-12=-2656/0, 10-13=0/1064, 10-12=-2656/0, 10-12=0/1064, 10-12=-2656/0, 10-12=0/1064, 10-12=-2656/0, 10-12=0/1064, 10-12=-2656/0, 10-12=0/1064, 10-12=-2656/0, 10-12=0/1064, 10-12=-2656/0, 10-12=0/1064, 10-12=-2656/0, 10-12=0/1064, 10-12=0/1064, 10-12=0/1064, 10-12=0/1064, 10-12=0/1064, 10-12=0/1064, 10-12=0/1064, 10-12=0/1064, 10-12=0/1064, 10-12=0/1064, 10-12=0/1064, 10-12=0/1064, 10-12=0/1064

8-14=-579/0, 8-16=-161/695

NOTES

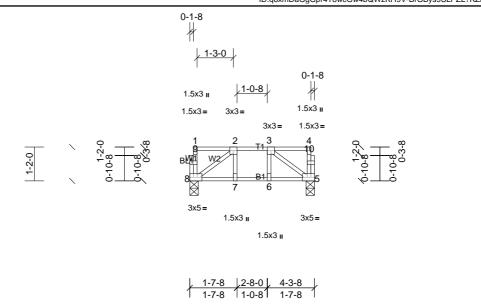
- 1) Unbalanced floor live loads have been considered for this design.
- 2) All plates are MT20 plates unless otherwise indicated.
- This truss is designed in accordance with the 2015 International Residential Code sections R502.11.1 and R802.10.2 and referenced standard ANSI/ TPI 1.
- 4) Recommend 2x6 strongbacks, on edge, spaced at 10-00-00 oc and fastened to each truss with 3-10d (0.131" X 3") nails. Strongbacks to be attached to walls at their outer ends or restrained by other means.





Job	Truss	Truss Type	Qty	Ply	MUNGO HOMES - MCDOWELL B 2ND FLR
72435795	F205	Truss	1	1	Job Reference (optional)

Run: 8.81 S Sep 13 2024 Print: 8.810 S Sep 13 2024 MiTek Industries, Inc. Thu Nov 14 15:04:33 Page: 1
ID:q6xmDaGgGpr4T8wcGw4bQWzKH9V-BrGBys9SLPZL?KZLZImhZLvD2Fjl3qNDeQAyBEyJF2i



Scale = 1:39.8

Plate Offsets (X, Y):	[5:0-2-0,Edg	e], [8:0-2-0,Edge]										
Loading	(psf)	Spacing	2-0-0	CSI		DEFL	in	(loc)	l/defl	L/d	PLATES	GRIP
TCLL	40.0	Plate Grip DOL	1.00	TC	0.11	Vert(LL)	0.00	7-8	>999	480	MT20	244/190
TCDL	10.0	Lumber DOL	1.00	BC	0.10	Vert(CT)	-0.01	7-8	>999	360		
BCLL	0.0	Rep Stress Incr	YES	WB	0.06	Horz(CT)	0.00	5	n/a	n/a		
BCDL	5.0	Code	IRC2015/TPI2014	Matrix-SH							Weight: 25 lb	FT = 20%F, 12%E

LUMBER BRACING

 TOP CHORD
 2x4 SP No.2(flat)
 TOP CHORD

 BOT CHORD
 2x4 SP No.2(flat)
 TOP CHORD

BOT CHORD 2x4 SP No.2(flat) verticals.

WEBS 2x4 SP No.3(flat) BOT CHORD Rigid ceiling directly applied or 10-0-0 oc bracing.

WEBS 2x4 SP No.3(flat)
OTHERS 2x4 SP No.3(flat)

REACTIONS (lb/size) 5=216/0-3-8, (min. 0-1-8), 8=216/0-3-8, (min. 0-1-8)

FORCES (lb) - Max. Comp./Max. Ten. - All forces 250 (lb) or less except when shown.

WEBS 3-5=-258/0, 2-8=-258/0

NOTES

- 1) Unbalanced floor live loads have been considered for this design.
- 2) This truss is designed in accordance with the 2015 International Residential Code sections R502.11.1 and R802.10.2 and referenced standard ANSI/
- 3) Recommend 2x6 strongbacks, on edge, spaced at 10-00-00 oc and fastened to each truss with 3-10d (0.131" X 3") nails. Strongbacks to be attached to walls at their outer ends or restrained by other means.

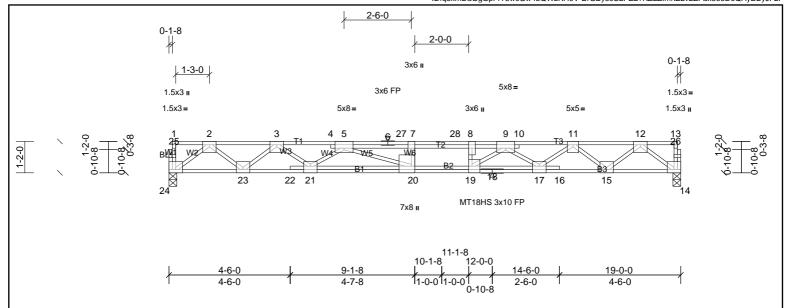


Structural wood sheathing directly applied or 4-3-8 oc purlins, except end





Run: 8.81 S Sep 13 2024 Print: 8.810 S Sep 13 2024 MiTek Industries, Inc. Thu Nov 14 15:04:34 Page: 1 ID:q6xmDaGgGpr4T8wcGw4bQWzKH9V-BrGBys9SLPZL?KZLZImhZLv2ZFax3e6DeQAyBEyJF2i



Scale = 1:43

BCDI

Dioto Offosto (V. V)

riate Offsets (X, 1).	[5.0 + 0, Euge], [6.0 - 0, Euge], [6.0 - 0, Euge], [11. Euge, 0 - 0], [11.0 - 0, Euge], [10.0 - 0, Euge], [21.0 - 0, Euge]												
Loading	(psf)	Spacing	2-0-0	CSI		DEFL	in	(loc)	l/defl	L/d	PLATES	GRIP	
TCLL	40.0	Plate Grip DOL	1.00	TC	0.79	Vert(LL)	-0.26	20-21	>865	480	MT18HS	244/190	
TCDL	30.0	Lumber DOL	1.00	вс	0.70	Vert(CT)	-0.51	20-21	>440	360	MT20	244/190	
BCLL	0.0	Rep Stress Incr	NO	WB	0.78	Horz(CT)	0.08	14	n/a	n/a	1		

5:0.4.0 Edge] [8:0.3.0 Edge] [9:0.4.0 Edge] [1/1:Edge 0.1.8] [17:0.3.0 Edge] [10:0.3.0 Edge] [20:0.3.0 Edge] [21:0.3.0 Edge]

IRC2015/TPI2014 Matrix-SH

LUMBER BRACING

TOP CHORD 2x4 SP SS(flat) TOP CHORD Structural wood sheathing directly applied or 5-0-13 oc purlins, except end BOT CHORD 2x4 SP SS(flat) BOT CHORD

2x4 SP No.3(flat) WEBS **OTHERS** 2x4 SP No.3(flat)

REACTIONS (lb/size) 14=1434/0-3-8, (min. 0-1-8), 24=1433/0-3-8, (min. 0-1-8)

FORCES (lb) - Max, Comp./Max, Ten. - All forces 250 (lb) or less except when shown.

TOP CHORD 2-3=-3048/0, 3-4=-5393/0, 4-5=-5382/0, 5-6=-7407/0, 6-27=-7407/0, 7-27=-7407/0, 7-28=-7407/0, 8-28=-7407/0, 8-9=-7407/0, 9-10=-5314/0, 10-11=-5329/0, 11-12=-3065/0 **BOT CHORD**

23-24 = 0/1803, 22-23 = 0/4349, 21-22 = 0/4340, 20-21 = 0/6405, 19-20 = 0/7407, 18-19 = 0/6408, 17-18 = 0/6408, 16-17 = 0/4341, 15-16 = 0/4351, 14-15 = 0/1804, 16-17 = 0/18

WEBS $7-20=-382/0,\ 8-19=-606/0,\ 2-24=-2259/0,\ 2-23=0/1620,\ 3-23=-1694/0,\ 3-21=0/1326,\ 5-21=-1255/0,\ 5-20=0/1372,\ 12-14=-2260/0,\ 12-15=0/1641,\ 11-15=-1675/0,\ 11-17=0/1242,\ 12-14=-1250/0,\ 12-14=-1250/0,\ 12-14=-1250/0,\ 12-15=0/1641,\ 11-15=-1675/0,\ 11-17=0/1242,\ 12-14=-1250/0$

9-17=-1338/0, 9-19=0/1465

Code

NOTES

1) Unbalanced floor live loads have been considered for this design.

5.0

- 2) All plates are MT20 plates unless otherwise indicated
- 3) All plates are 5x6 MT20 unless otherwise indicated.
- 4) This truss is designed in accordance with the 2015 International Residential Code sections R502.11.1 and R802.10.2 and referenced standard ANSI/ TPI 1.
- Load case(s) 1 has/have been modified. Building designer must review loads to verify that they are correct for the intended use of this truss.
- Recommend 2x6 strongbacks, on edge, spaced at 10-00-00 oc and fastened to each truss with 3-10d (0.131" X 3") nails. Strongbacks to be attached 6) to walls at their outer ends or restrained by other means.

LOAD CASE(S) Standard

Dead + Floor Live (balanced): Lumber Increase=1.00, Plate Increase=1.00 1)

Uniform Loads (lb/ft)

Vert: 14-24=-10, 1-27=-140, 27-28=-176, 13-28=-140



Weight: 117 lb

Rigid ceiling directly applied or 10-0-0 oc bracing

FT = 20%F, 12%E





Run: 8.81 S Sep 13 2024 Print: 8.810 S Sep 13 2024 MiTek Industries, Inc. Thu Nov 14 15:04:34

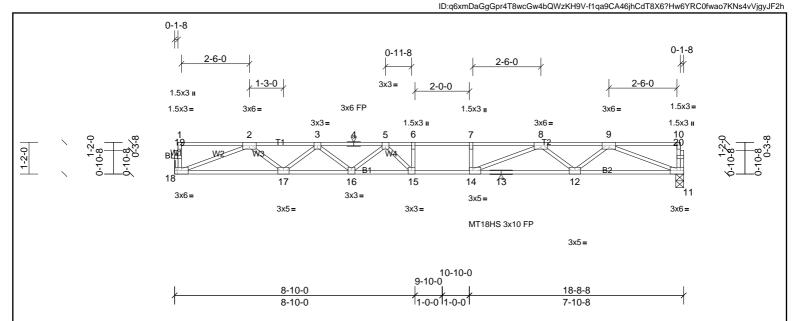


Plate Offsets (X, Y): [14:0-1-8,Edge]

Scale = 1:42.5

Loading	(psf)	Spacing	2-0-0	CSI		DEFL	in	(loc)	I/defl	L/d	PLATES	GRIP
TCLL	40.0	Plate Grip DOL	1.00	TC	0.87	Vert(LL)	-0.35	15	>624	480	MT18HS	244/190
TCDL	10.0	Lumber DOL	1.00	BC	0.67	Vert(CT)	-0.49	15-16	>454	360	MT20	244/190
BCLL	0.0	Rep Stress Incr	YES	WB	0.66	Horz(CT)	0.08	11	n/a	n/a		
BCDL	5.0	Code	IRC2015/TPI2014	Matrix-SH							Weight: 91 lb	FT = 20%F, 12%E

LUMBER **BRACING**

TOP CHORD 2x4 SP No.1(flat) TOP CHORD Structural wood sheathing directly applied or 2-2-0 oc purlins, except end

BOT CHORD 2x4 SP SS(flat) BOT CHORD

Rigid ceiling directly applied or 10-0-0 oc bracing. 2x4 SP No.3(flat) WEBS **OTHERS** 2x4 SP No.3(flat)

REACTIONS (lb/size) 11=1009/0-3-8, (min. 0-1-8), 18=1009/ Mechanical, (min. 0-1-8) **FORCES** (lb) - Max, Comp./Max, Ten. - All forces 250 (lb) or less except when shown.

TOP CHORD 2-3=-2957/0, 3-4=-4024/0, 4-5=-4024/0, 5-6=-4436/0, 6-7=-4436/0, 7-8=-4436/0, 8-9=-2958/0

BOT CHORD $17 - 18 = 0/2233,\ 16 - 17 = 0/3640,\ 15 - 16 = 0/4368,\ 14 - 15 = 0/4436,\ 13 - 14 = 0/3636,\ 12 - 13 = 0/3636,\ 11 - 12 = 0/2234$

WEBS

NOTES

- 1) Unbalanced floor live loads have been considered for this design.
- 2) All plates are MT20 plates unless otherwise indicated.
- 3) This truss is designed in accordance with the 2015 International Residential Code sections R502.11.1 and R802.10.2 and referenced standard ANSI/
- to walls at their outer ends or restrained by other means.

4) Recommend 2x6 strongbacks, on edge, spaced at 10-00-00 oc and fastened to each truss with 3-10d (0.131" X 3") nails. Strongbacks to be attached





Job	Truss	Truss Type	Qty	Ply	MUNGO HOMES - MCDOWELL B 2ND FLR
72435795	FG1	Truss	1	1	Job Reference (optional)

Run: 8.81 S Sep 13 2024 Print: 8.810 S Sep 13 2024 MiTek Industries, Inc. Thu Nov 14 15:04:34

Page: 1 ID:q6xmDaGgGpr4T8wcGw4bQWzKH9V-f1qa9CA46jhCdT8X6?Hw6YRDQfuco82Ns4vVjgyJF2hgraphical and the compact of the co

Rigid ceiling directly applied or 10-0-0 oc bracing.

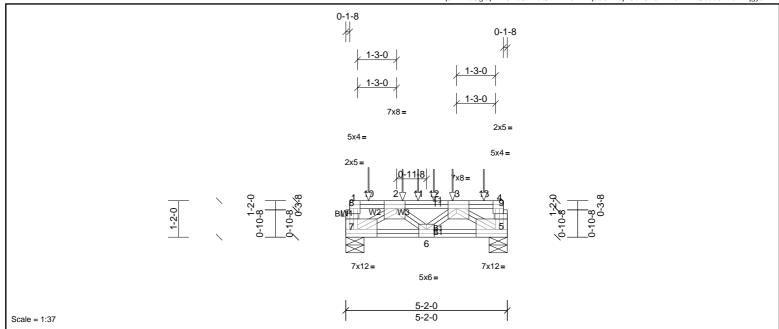


Plate Offsets (X, Y): [1:Edge,0-3-0], [2:0-3-4,Edge], [3:0-3-4,Edge], [4:0-1-8,Edge], [5:Edge,0-3-0], [6:0-3-0,Edge], [7:Edge,0-3-0], [8:0-1-8,0-0-11], [9:0-1-8,0-0-11]

Loading	(psf)	Spacing	2-0-0	CSI		DEFL	in	(loc)	I/defI	L/d	PLATES	GRIP
TCLL	40.0	Plate Grip DOL	1.00	TC	0.78	Vert(LL)	-0.03	6	>999	480	MT20	244/190
TCDL	10.0	Lumber DOL	1.00	BC	0.80	Vert(CT)	-0.04	6	>999	360		
BCLL	0.0	Rep Stress Incr	NO	WB	0.61	Horz(CT)	0.02	5	n/a	n/a		
BCDL	5.0	Code	IRC2015/TPI2014	Matrix-SH							Weight: 51 lb	FT = 20%F, 12%E

LUMBER **BRACING**

TOP CHORD 2x4 SP No.1(flat) TOP CHORD Structural wood sheathing directly applied or 5-2-0 oc purlins, except end 2x4 SP No.2(flat) **BOT CHORD** BOT CHORD

2x4 SP No.3(flat) WEBS OTHERS 2x4 SP No.3(flat)

REACTIONS (lb/size) 5=3202/0-7-0, (min. 0-1-10), 7=4036/0-7-0, (min. 0-2-1)

FORCES (lb) - Max, Comp./Max, Ten. - All forces 250 (lb) or less except when shown.

TOP CHORD $7-8=-1058/0,\ 1-8=-1016/0,\ 5-9=-440/0,\ 4-9=-423/0,\ 2-11=-4403/0,\ 11-12=-4403/0,\ 3-12=-4403/0$

BOT CHORD 6-7=0/4607, 5-6=0/4230

WEBS 2-7=-5404/0, 2-6=-279/0, 3-5=-5005/0

NOTES

- 1) This truss is designed in accordance with the 2015 International Residential Code sections R502.11.1 and R802.10.2 and referenced standard ANSI/
- 2) Recommend 2x6 strongbacks, on edge, spaced at 10-00-00 oc and fastened to each truss with 3-10d (0.131" X 3") nails. Strongbacks to be attached to walls at their outer ends or restrained by other means.
- 3) Hanger(s) or other connection device(s) shall be provided sufficient to support concentrated load(s) 2011 lb down at 0-8-12, 909 lb down at 1-9-13, 980 lb down at 2-3-12, 909 lb down at 2-9-13, and 980 lb down at 3-5-0, and 934 lb down at 4-5-0 on top chord. The design/selection of such
- connection device(s) is the responsibility of others. 4) In the LOAD CASE(S) section, loads applied to the face of the truss are noted as front (F) or back (B).

LOAD CASE(S) Standard

Dead + Floor Live (balanced): Lumber Increase=1.00, Plate Increase=1.00

Uniform Loads (lb/ft)

Vert: 5-7=-10, 1-4=-100

Concentrated Loads (lb)

Vert: 2=-909 (F), 3=-980 (B), 10=-2011 (B), 11=-980 (B), 12=-909 (F), 13=-934 (F)





Job MUNGO HOMES - MCDOWELL B 2ND FLR Truss Truss Type Qty Ply FG2 1 72435795 Truss 1 Job Reference (optional)

UFP Mid Atlantic LLC, 5631 S. NC 62, Burlington, NC, Joy Perry

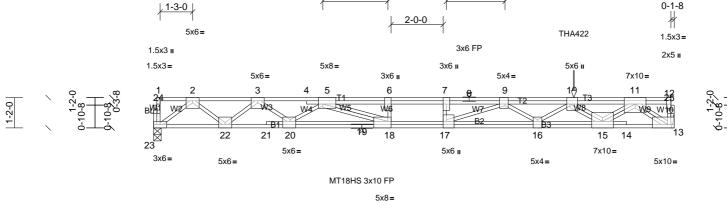
Run: 8.81 S Sep 13 2024 Print: 8.810 S Sep 13 2024 MiTek Industries, Inc. Thu Nov 14 15:04:34

18-2-0

7-0-8

Page: 1

ID:q6xmDaGgGpr4T8wcGw4bQWzKH9V-f1qa9CA46jhCdT8X6?Hw6YRDFfvoo6kNs4vVjgyJF2hgraphical and the control of the co0 - 1 - 82-6-0 2-6-0 2-3-0 0-1-8 1-3-0 栒 2-0-0



Scale = 1:44.5

Plate Offsets (X, Y): [5:0-2-0.Edge], [7:0-3-0.Edge], [9:0-1-8.Edge], [10:0-3-0.Edge], [12:0-3-0.Edge], [13:Edge,0-1-8], [16:0-2-0.Edge], [17:0-3-0.Edge], [18:0-1-8.Edge], [20:0-2-8.Edge]

8-0-0

3-8-0

Loading	(psf)	Spacing	1-4-0	CSI		DEFL	in	(loc)	I/defI	L/d	PLATES	GRIP
TCLL	40.0	Plate Grip DOL	1.00	TC	0.79	Vert(LL)	-0.36	16-17	>657	480	MT18HS	244/190
TCDL	10.0	Lumber DOL	1.00	BC	0.72	Vert(CT)	-0.60	16-17	>394	360	MT20	244/190
BCLL	0.0	Rep Stress Incr	NO	WB	0.76	Horz(CT)	0.09	13	n/a	n/a		
BCDL	5.0	Code	IRC2015/TPI2014	Matrix-SH							Weight: 147 lb	FT = 20%F, 12%E

10-1-8

1-1-811-0-011-0-0

LUMBER **BRACING** TOP CHORD 2x4 SP No.1(flat) TOP CHORD

4-4-0

4-4-0

Structural wood sheathing directly applied or 5-0-13 oc purlins, except end BOT CHORD 2x4 SP SS(flat)

BOT CHORD 2x4 SP No.3(flat)

Rigid ceiling directly applied or 10-0-0 oc bracing WEBS **OTHERS** 2x4 SP No.3(flat)

REACTIONS (lb/size) 13=2068/ Mechanical, (min. 0-1-8), 23=1154/0-3-8, (min. 0-1-8) **FORCES** (lb) - Max. Comp./Max. Ten. - All forces 250 (lb) or less except when shown.

TOP CHORD 2-3=-2623/0, 3-4=-4931/0, 4-5=-4930/0, 5-6=-8106/0, 6-7=-8106/0, 7-8=-8106/0, 8-9=-8106/0, 9-10=-8255/0, 10-11=-5440/0

BOT CHORD 22 - 23 = 0/1475, 21 - 22 = 0/3810, 20 - 21 = 0/3804, 19 - 20 = 0/6294, 18 - 19 = 0/6294, 17 - 18 = 0/8106, 16 - 17 = 0/8430, 15 - 16 = 0/7907, 14 - 15 = 0/2880, 13 - 14 = 0/2885, 13 - 14 =

WEBS $6-18 = -528/0, \ 10-16 = 0/490, \ 9-16 = -425/5, \ 9-17 = -819/627, \ 10-15 = -3121/0, \ 2-23 = -1849/0, \ 2-22 = 0/1494, \ 3-22 = -1544/0, \ 3-20 = 0/1425, \ 5-20 = -1619/0, \ 5-18 = 0/2211, \ 11-15 = 0/3183, \ 10-16 = 0/490$

11-13=-3524/0

NOTES

- 1) Unbalanced floor live loads have been considered for this design.
- 2) All plates are MT20 plates unless otherwise indicated
- 3) This truss is designed in accordance with the 2015 International Residential Code sections R502.11.1 and R802.10.2 and referenced standard ANSI/ TPI 1.
- 4) Load case(s) 1, 2, 3, 4, 5, 6 has/have been modified. Building designer must review loads to verify that they are correct for the intended use of this
- 5) Recommend 2x6 strongbacks, on edge, spaced at 10-00-00 oc and fastened to each truss with 3-10d (0.131" X 3") nails. Strongbacks to be attached
- to walls at their outer ends or restrained by other means 6) Use Simpson Strong-Tie THA422 (6-16d Girder, 6-10d Truss) or equivalent at 16-1-12 from the left end to connect truss(es) to front face of top chord.
- Fill all nail holes where hanger is in contact with lumber.
- 8) In the LOAD CASE(S) section, loads applied to the face of the truss are noted as front (F) or back (B).

LOAD CASE(S) Standard

Dead + Floor Live (balanced): Lumber Increase=1.00, Plate Increase=1.00 1)

Uniform Loads (lb/ft)

Vert: 13-23=-7, 1-4=-67, 4-8=-107, 8-12=-67

Concentrated Loads (lb)

Vert: 10=-1530 (F)

2) Dead: Lumber Increase=1.00. Plate Increase=1.00

Uniform Loads (lb/ft)

Vert: 13-23=-7, 1-4=-67, 4-8=-107, 8-12=-67

Concentrated Loads (lb)

Vert: 10=-1530 (F)

3) 1st chase Dead + Floor Live (unbalanced): Lumber Increase=1.00, Plate Increase=1.00

Uniform Loads (lb/ft)

Vert: 13-23=-7, 1-4=-67, 4-7=-107, 7-8=-54, 8-12=-13

Concentrated Loads (lb)

Vert: 10=-584 (F)

2nd chase Dead + Floor Live (unbalanced): Lumber Increase=1.00, Plate Increase=1.00 4

Uniform Loads (lb/ft)



20-0-0

1-10-0



Job	Truss	Truss Type	Qty	Ply	MUNGO HOMES - MCDOWELL B 2ND FLR
72435795	FG2	Truss	1	1	Job Reference (optional)

Run: 8.81 S Sep 13 2024 Print: 8.810 S Sep 13 2024 MiTek Industries, Inc. Thu Nov 14 15:04:34 ID:q6xmDaGgGpr4T8wcGw4bQWzKH9V-f1qa9CA46jhCdT8X6?Hw6YRDFfvoo6kNs4vVjgyJF2h

Concentrated Loads (lb)

Vert: 10=-1584 (F)

3rd chase Dead: Lumber Increase=1.00, Plate Increase=1.00 5)

Uniform Loads (lb/ft)

Vert: 13-23=-7, 1-4=-67, 4-7=-107, 7-8=-54, 8-12=-13

Concentrated Loads (lb)

Vert: 10=-584 (F)

4th chase Dead: Lumber Increase=1.00, Plate Increase=1.00

Uniform Loads (lb/ft)

Vert: 13-23=-7, 1-4=-13, 4-6=-54, 6-8=-107, 8-12=-67

Concentrated Loads (lb)

Vert: 10=-1584 (F)

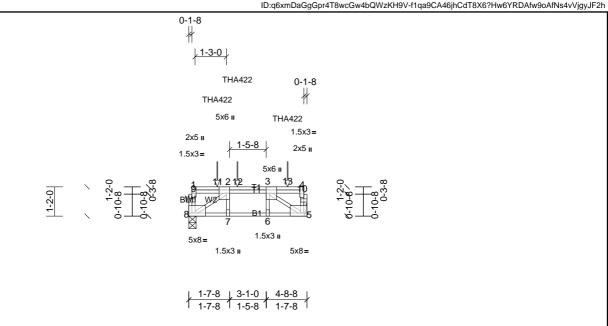




Page: 2

Job	Truss	Truss Type	Qty	Ply	MUNGO HOMES - MCDOWELL B 2ND FLR
72435795	FG3	Truss	1	1	Job Reference (optional)

Run: 8.81 S Sep 13 2024 Print: 8.810 S Sep 13 2024 MiTek Industries, Inc. Thu Nov 14 15:04:34 Page: 1



Scale = 1:46.1

Plate Offsets (X, Y):	ate Offsets (X, Y): [2:0-3-0,Edge], [3:0-3-0,Edge], [4:0-3-0,Edge], [5:Edge,0-1-8]													
Loading	(psf)	Spacing	2-0-0	CSI		DEFL	in	(loc)	I/defl	L/d	PLATES	GRIP		
TCLL	40.0	Plate Grip DOL	1.00	TC	0.79	Vert(LL)	-0.03	7-8	>999	480	MT20	244/190		
TCDL	10.0	Lumber DOL	1.00	BC	0.70	Vert(CT)	-0.05	7-8	>999	360				
BCLL	0.0	Rep Stress Incr	NO	WB	0.51	Horz(CT)	0.01	5	n/a	n/a				
BCDL	5.0	Code	IRC2015/TPI2014	Matrix-SH							Weight: 32 lb	FT = 20%F, 12%E		

LUMBER **BRACING**

TOP CHORD 2x4 SP No.2(flat) TOP CHORD Structural wood sheathing directly applied or 4-8-8 oc purlins, except end BOT CHORD

2x4 SP No.1(flat) BOT CHORD

Rigid ceiling directly applied or 10-0-0 oc bracing. 2x4 SP No.3(flat) WEBS OTHERS 2x4 SP No.3(flat)

REACTIONS (lb/size) 5=1597/ Mechanical, (min. 0-1-8), 8=1605/0-3-8, (min. 0-1-8)

Max Grav 5=1597 (LC 1), 8=1612 (LC 3)

FORCES (lb) - Max. Comp./Max. Ten. - All forces 250 (lb) or less except when shown. TOP CHORD 8-9=-439/0, 1-9=-438/0, 5-10=-501/25, 4-10=-500/24, 2-12=-1806/0, 3-12=-1806/0

BOT CHORD 7-8=0/1806, 6-7=0/1806, 5-6=0/1806 WEBS 3-5=-2155/0, 2-8=-2158/0

NOTES

- 1) Unbalanced floor live loads have been considered for this design.
- 2) This truss is designed in accordance with the 2015 International Residential Code sections R502.11.1 and R802.10.2 and referenced standard ANSI/
- 3) Recommend 2x6 strongbacks, on edge, spaced at 10-00-00 oc and fastened to each truss with 3-10d (0.131" X 3") nails. Strongbacks to be attached
- to walls at their outer ends or restrained by other means.

 Use Simpson Strong-Tie THA422 (6-16d Girder, 6-10d Truss) or equivalent spaced at 2-0-0 oc max. starting at 1-1-10 from the left end to 3-11-4 to
- connect truss(es) to back face of top chord. Fill all nail holes where hanger is in contact with lumber.
- 6) In the LOAD CASE(S) section, loads applied to the face of the truss are noted as front (F) or back (B).

LOAD CASE(S) Standard

Dead + Floor Live (balanced): Lumber Increase=1.00, Plate Increase=1.00 1)

Uniform Loads (lb/ft)

Vert: 5-8=-10, 1-4=-100

Concentrated Loads (lb)

Vert: 11=-903 (B), 12=-900 (B), 13=-921 (B)







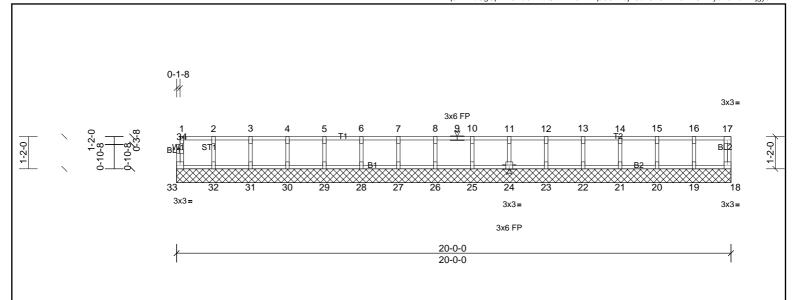
Run: 8.81 S Sep 13 2024 Print: 8.810 S Sep 13 2024 MiTek Industries, Inc. Thu Nov 14 15:04:34

Page: 1 ID:q6xmDaGgGpr4T8wcGw4bQWzKH9V-f1qa9CA46jhCdT8X6?Hw6YROPf4yoH5Ns4vVjgyJF2haggGpr4T8wcGw4bQWzKH9V-f1qa9CA46jhCdT8X6?Hw6YROPf4yoH5Ns4vVjgyJF2haggGpr4T8wcGw4bQWzKH9V-f1qa9CA46jhCdT8X6?Hw6YROPf4yoH5Ns4vVjgyJF2haggGpr4T8wcGw4bQWzKH9V-f1qa9CA46jhCdT8X6?Hw6YROPf4yoH5Ns4vVjgyJF2haggGpr4T8wcGw4bQWzKH9V-f1qa9CA46jhCdT8X6?Hw6YROPf4yoH5Ns4vVjgyJF2haggGpr4T8wcGw4bQWzKH9V-f1qa9CA46jhCdT8X6?Hw6YROPf4yoH5Ns4vVjgyJF2haggGpr4T8wcGw4bQWzKH9V-f1qa9CA46jhCdT8X6?Hw6YROPf4yoH5Ns4vVjgyJF2haggGpr4T8wcGw4bQWzKH9V-f1qa9CA46jhCdT8X6?Hw6YROPf4yoH5Ns4vVjgyJF2haggGpr4T8wcGw4bQWzKH9V-f1qa9CA46jhCdT8X6?Hw6YROPf4yoH5Ns4vVjgyJF2haggGpr4T8wcGw4bQWzKH9V-f1qa9CA46jhCdT8X6?Hw6YROPf4yoH5Ns4vVjgyJF2haggGpr4T8wcGw4bQWzKH9V-f1qa9CA46jhCdT8X6?Hw6YROPf4yoH5Ns4vVjgyJF2haggGpr4T8wcGw4bQWzKH9V-f1qa9CA46jhCdT8X6?Hw6YROPf4yoH5Ns4vVjgyJF2haggGpr4T8wcGw4bQWzKH9V-f1qa9CA46jhCdT8X6?Hw6YROPf4yoH5Ns4vVjgyJF2haggGpr4T8wcGw4bQWzKH9V-f1qa9CA46jhCdT8X6?Hw6YROPf4yoH5NgWyf4haggGpr4T8Wf1Agggpr4T8Wf1A

Structural wood sheathing directly applied or 6-0-0 oc purlins, except end

Rigid ceiling directly applied or 10-0-0 oc bracing.

verticals



Scale = 1:41.8

Loading	(psf)	Spacing	2-0-0	CSI		DEFL	in	(loc)	l/defl	L/d	PLATES	GRIP
TCLL	40.0	Plate Grip DOL	1.00	TC	0.08	Vert(LL)	n/a	-	n/a	999	MT20	244/190
TCDL	10.0	Lumber DOL	1.00	BC	0.01	Vert(TL)	n/a	-	n/a	999		
BCLL	0.0	Rep Stress Incr	YES	WB	0.03	Horiz(TL)	0.00	18	n/a	n/a		
BCDL	5.0	Code	IRC2015/TPI2014	Matrix-R							Weight: 84 lb	FT = 20%F, 12%E

LUMBER **BRACING** TOP CHORD

TOP CHORD 2x4 SP No.2(flat) BOT CHORD 2x4 SP No.2(flat) WEBS 2x4 SP No.3(flat)

BOT CHORD

OTHERS 2x4 SP No.3(flat) REACTIONS All bearings 20-0-0

(lb) - Max Grav All reactions 250 (lb) or less at joint(s) 18, 19, 20, 21, 22, 23, 24, 25, 26,

27, 28, 29, 30, 31, 32, 33

FORCES (lb) - Max. Comp./Max. Ten. - All forces 250 (lb) or less except when shown.

NOTES

- 1) All plates are 1.5x3 MT20 unless otherwise indicated.
- 2) Gable requires continuous bottom chord bearing
- 3) Truss to be fully sheathed from one face or securely braced against lateral movement (i.e. diagonal web).
- 4) Gable studs spaced at 1-4-0 oc.
- 5) This truss is designed in accordance with the 2015 International Residential Code sections R502.11.1 and R802.10.2 and referenced standard ANSI/
- Recommend 2x6 strongbacks, on edge, spaced at 10-00-00 oc and fastened to each truss with 3-10d (0.131" X 3") nails. Strongbacks to be attached to walls at their outer ends or restrained by other means. 6)







Run: 8.81 S Sep 13 2024 Print: 8.810 S Sep 13 2024 MiTek Industries, Inc. Thu Nov 14 15:04:35

ID:q6xmDaGgGpr4T8wcGw4bQWzKH9V-f1qa9CA46jhCdT8X6?Hw6YROFf4moH3Ns4vVjgyJF2haggGpr4T8wcGw4bQWzKH9V-f1qa9CA46jhCdT8X6?Hw6YROFf4moH3Ns4vVjgyJF2haggGpr4T8wcGw4bQWzKH9V-f1qa9CA46jhCdT8X6?Hw6YROFf4moH3Ns4vVjgyJF2haggGpr4T8wcGw4bQWzKH9V-f1qa9CA46jhCdT8X6?Hw6YROFf4moH3Ns4vVjgyJF2haggGpr4T8wcGw4bQWzKH9V-f1qa9CA46jhCdT8X6?Hw6YROFf4moH3Ns4vVjgyJF2haggGpr4T8wcGw4bQWzKH9V-f1qa9CA46jhCdT8X6?Hw6YROFf4moH3Ns4vVjgyJF2haggGpr4T8wcGw4bQWzKH9V-f1qa9CA46jhCdT8X6?Hw6YROFf4moH3Ns4vVjgyJF2haggGpr4T8wcGw4bQWzKH9V-f1qa9CA46jhCdT8X6?Hw6YROFf4moH3Ns4vVjgyJF2haggGpr4T8wcGw4bQWzKH9V-f1qa9CA46jhCdT8X6?Hw6YROFf4moH3Ns4vVjgyJF2haggGpr4T8wcGw4bQWzKH9V-f1qa9CA46jhCdT8X6?Hw6YROFf4moH3Ns4vVjgyJF2haggGpr4T8wcGw4bQWzKH9V-f1qa9CA46jhCdT8X6?Hw6YROFf4moH3Ns4vVjgyJF2haggGpr4T8wcGw4bQWzKH9V-f1qa9CA46jhCdT8X6?Hw6YROFf4moH3Ns4vVjgyJF2haggGpr4T8wcGw4bQWzKH9V-f1qa9CA46jhCdT8X6?Hw6YROFf4moH3Ns4vVjgyJF2haggGpr4T8Wgp4AggGpr4T8Wgp4Agggp4haggg3x3= 3x6 FP 8 9 13 10 11 12 14 15 3x3= 3x5= 3x3= 3x6 FP 19-0-0 19-0-0

Scale = 1:37.4

Loading	(psf)	Spacing	2-0-0	CSI		DEFL	in	(loc)	l/defl	L/d	PLATES	GRIP
TCLL	40.0	Plate Grip DOL	1.00	TC	0.09	Vert(LL)	n/a	-	n/a	999	MT20	244/190
TCDL	10.0	Lumber DOL	1.00	BC	0.02	Vert(TL)	n/a	-	n/a	999		
BCLL	0.0	Rep Stress Incr	YES	WB	0.03	Horiz(TL)	0.00	18	n/a	n/a		
BCDL	5.0	Code	IRC2015/TPI2014	Matrix-R	ļ						Weight: 81 lb	FT = 20%F, 12%E

BOT CHORD

LUMBER **BRACING** TOP CHORD

TOP CHORD 2x4 SP No.2(flat) BOT CHORD 2x4 SP No.2(flat) WEBS 2x4 SP No.3(flat) OTHERS

2x4 SP No.3(flat)

REACTIONS All bearings 19-0-0

(lb) - Max Grav All reactions 250 (lb) or less at joint(s) 18, 19, 20, 21, 22, 23, 24, 25, 26,

27, 28, 29, 30, 31, 32

FORCES (lb) - Max. Comp./Max. Ten. - All forces 250 (lb) or less except when shown.

NOTES

- 1) All plates are 1.5x3 MT20 unless otherwise indicated.
- 2) Gable requires continuous bottom chord bearing
- 3) Truss to be fully sheathed from one face or securely braced against lateral movement (i.e. diagonal web).
- 4) Gable studs spaced at 1-4-0 oc.
- 5) This truss is designed in accordance with the 2015 International Residential Code sections R502.11.1 and R802.10.2 and referenced standard ANSI/
- Recommend 2x6 strongbacks, on edge, spaced at 10-00-00 oc and fastened to each truss with 3-10d (0.131" X 3") nails. Strongbacks to be attached to walls at their outer ends or restrained by other means. 6)



Structural wood sheathing directly applied or 6-0-0 oc purlins, except end

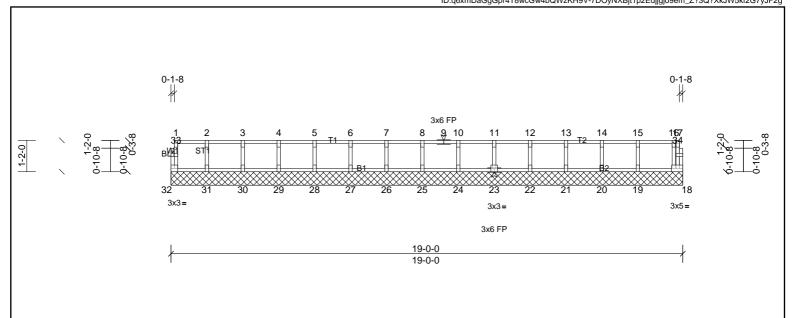
Rigid ceiling directly applied or 10-0-0 oc bracing.

verticals





Run: 8.81 S Sep 13 2024 Print: 8.810 S Sep 13 2024 MiTek Industries, Inc. Thu Nov 14 15:04:35 ID:q6xmDaGgGpr4T8wcGw4bQWzKH9V-7DOyNXBjt1p2Edjjgjo9em_Z?3Q?XkJW5kf2G7yJF2g



Scale = 1:43

Loading (psf)	Spacing	2-0-0	CSI		DEFL	in	(loc)	I/defl	L/d	PLATES	GRIP
TCLL 40.0	Plate Grip DOL	1.00	TC	0.09	Vert(LL)	n/a	-	n/a	999	MT20	244/190
TCDL 10.0	Lumber DOL	1.00	BC	0.02	Vert(TL)	n/a	-	n/a	999		
BCLL 0.0	Rep Stress Incr	YES	WB	0.03	Horiz(TL)	0.00	18	n/a	n/a		
BCDL 5.0	Code	IRC2015/TPI2014	Matrix-R	l						Weight: 80 lb	FT = 20%F, 12%E

LUMBER **BRACING**

TOP CHORD 2x4 SP No.2(flat) BOT CHORD 2x4 SP No.2(flat) WEBS 2x4 SP No.3(flat) OTHERS

TOP CHORD **BOT CHORD** Structural wood sheathing directly applied or 6-0-0 oc purlins, except end verticals

Rigid ceiling directly applied or 10-0-0 oc bracing.

REACTIONS All bearings 19-0-0

2x4 SP No.3(flat)

(lb) - Max Grav All reactions 250 (lb) or less at joint(s) 18, 19, 20, 21, 22, 23, 24, 25, 26,

27, 28, 29, 30, 31, 32

FORCES (lb) - Max. Comp./Max. Ten. - All forces 250 (lb) or less except when shown.

NOTES

- 1) All plates are 1.5x3 MT20 unless otherwise indicated.
- 2) Gable requires continuous bottom chord bearing
- 3) Truss to be fully sheathed from one face or securely braced against lateral movement (i.e. diagonal web).
- 4) Gable studs spaced at 1-4-0 oc.
- 5) This truss is designed in accordance with the 2015 International Residential Code sections R502.11.1 and R802.10.2 and referenced standard ANSI/
- Recommend 2x6 strongbacks, on edge, spaced at 10-00-00 oc and fastened to each truss with 3-10d (0.131" X 3") nails. Strongbacks to be attached to walls at their outer ends or restrained by other means. 6)



