ELEVATION NOTES: GRADE ELEVATIONS SHOWN DO NOT NECESSARILY REFER TO THIS OR ANY OTHER LOT. THEY ARE FOR DIAGRAMMATIC PURPOSES ONLY AND MAY VARY. BUILDER IS RESPONSIBLE FOR ADAPTING THIS PLAN TO SUIT THE EXISTING TOPOGRAPHY OF THE SITE.

ROOF VENTILATION TO BE DETERMINED BY BUILDER AS PER CODE.

ALL EGRESS OR RESCUE WINDOWS FROM SLEEPING ROOMS MUST HAVE A MIN, NET CLEAR OPENING OF 4.0 SQ FT. THE MIN NET CLEAR OPENING HEIGHT DIMENSION SHALL BE 22", THE MIN NET CLEAR OPENING WIDTH SHALL BE 20",

EACH EGRESS WINDOW FROM SLEEPING ROOMS MUST HAVE A SILL HGHT OF NO MORE THAN 44" FROM THE FLOOR, ALL WINDOW SIZES ARE NOMINAL AND ARE TO BE VERIFIED WITH MANUFACTURER FOR AVAILABILITY AND CONFORMITY TO STATE AND LOCAL CODE REQUIREMENTS.

PORCHES, BALCONIES, OR RAISED FLOOR SURFACES LOCATED MORE THAN 30" ABOVE THE FLOOR OR GRADE BELOW SHALL HAVE GUARDRAILS NOT LESS THAN 32" IN HEIGHT.

I ASSUME NO RESPONSIBILITY FOR ANY DISTANCES AFTER START OF CONSTRUCTION. CONTRACTOR/BUILDER SHALL CONSULT WITH HOME OWNER ON ALL INTERIOR AND EXTERIOR MOLDINGS, TRIMS, COLORS, FINISHES, CABINET LAYOUTS, AND MANUFACTORS BEFORE CONSTRUCTION BEGINS. ALL BEAMS AND FRAMING MEMBERS ARE SIZED BY OTHERS.

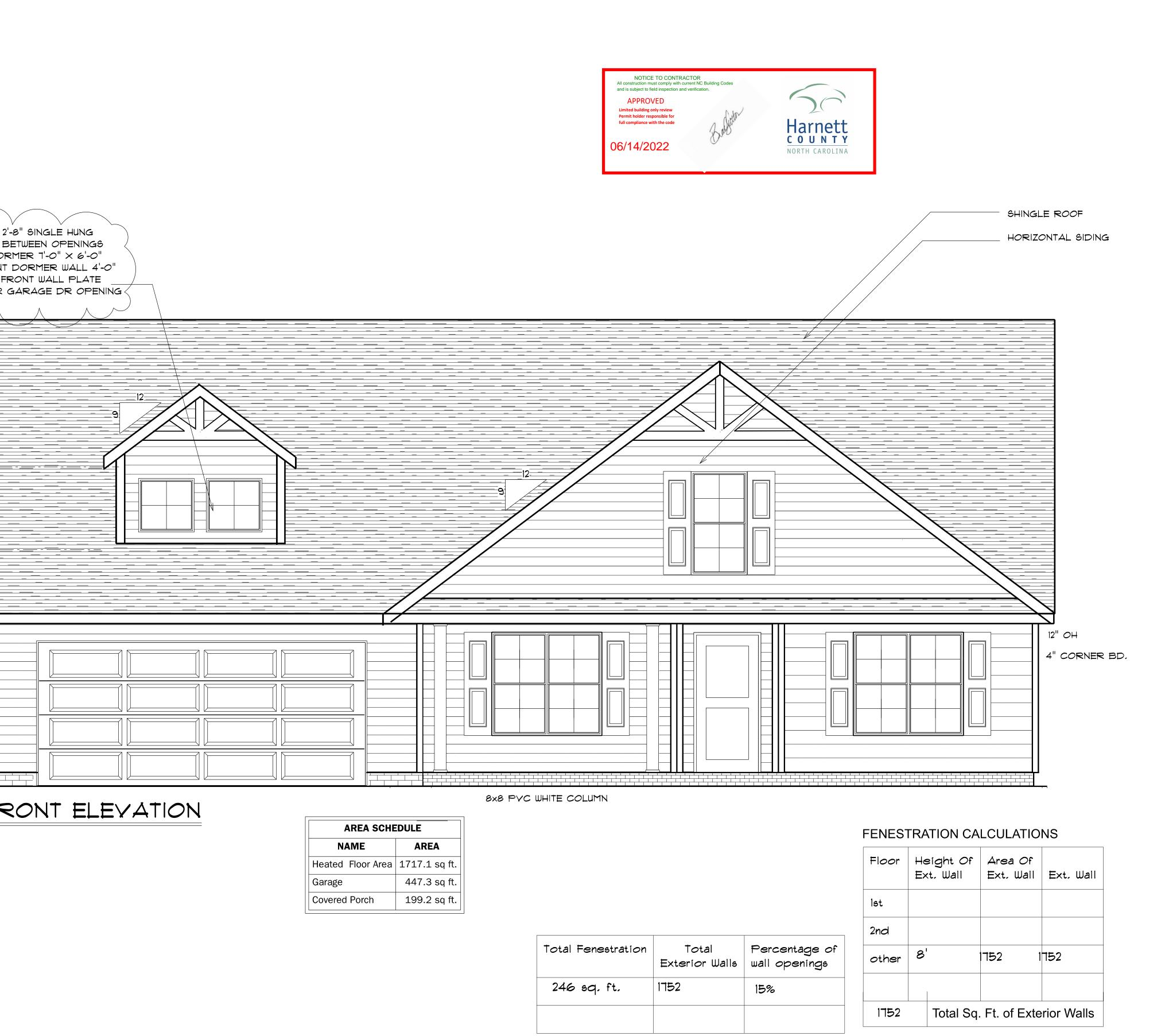
1.1 This plan has been drawn to comply with the 2018 NC Building Code

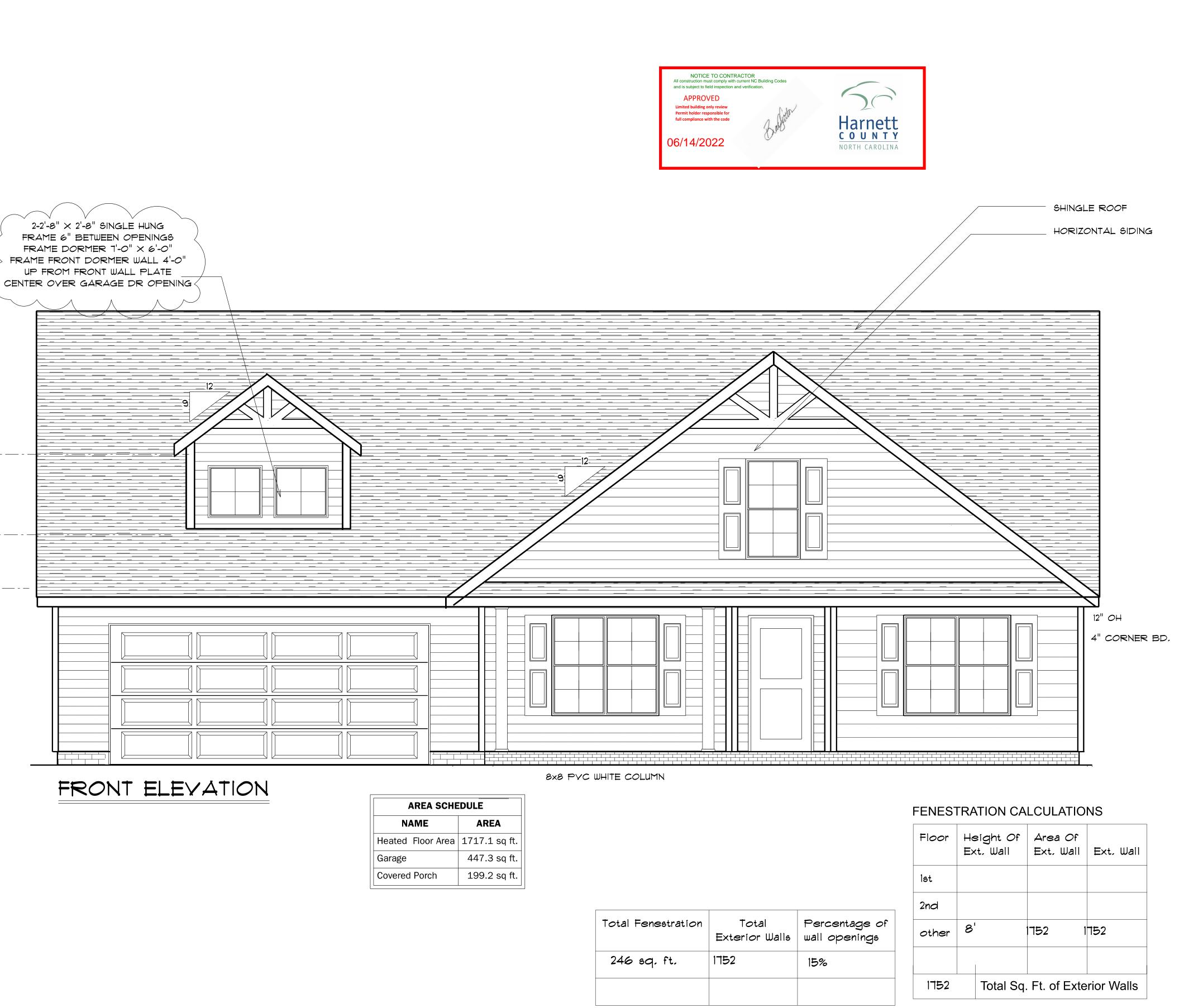
1.2 Minimum Design Loads for Building and Other Structures ASCE 7-9B

- 2 Roof Dead Load 115 PSF
- 3 Roof Live Load 20 PSF 4 Typical Floor Dead Load 10 PSF
- 5 Floor Live Loads
- 5.1 Rooms other than sleeping rooms 40 PSF
- 5.2 Sleeping Rooms 30 PSF
- 5.3 Stairs 40 PSF
- 5.4 Decks 40 PSF
- 5.5 Exterior Balconies 60 PSF
- 6 Wind Loads
- 6.1 Ultimate Design Wind Speeds 15 MPH
- 6.2 Wind Importance Factor, IW 1.00
- 6.3 Exposure B
- 6.4 Walls (Component and Cladding) 25 PSF
- 6.5 Roofs (Component and Cladding) 6.5.1 Roof Slopes 2.25/12 to 7/12 34.8 PSF 6.5.2 Roof Slopes 7/12 to 12/12 21 PSF

It is the sole responsibility of the Contractor and/or Builder to conform to all standards, provisions, requirements, methods of construction and uses of materials provided in buildings and/or structures as required by NC Uniform Building Code, Local Agencies and in accordance with good engineering practices. Verify all dimensions prior to construction.

_ - _





oird 1332

*រឲ្*ល់គ្

DRD

B

NN

ĮΠΠ

(ULL)

 $\langle - \rangle$

 \bigcirc

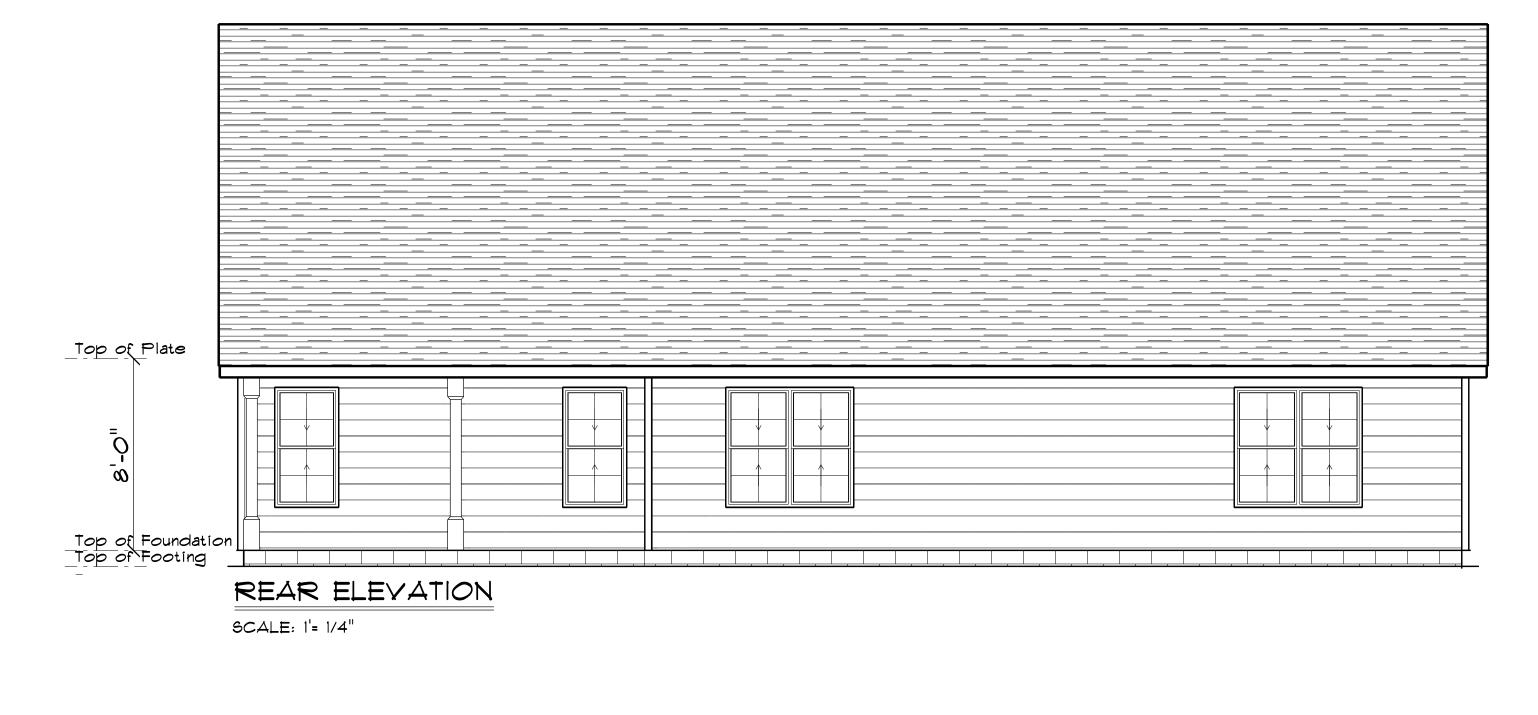
ROGEMONT T GARAGE

FRONT EV ATION

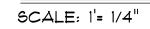
. M

Щ

Above Grade Walls Surrounding Heated Space



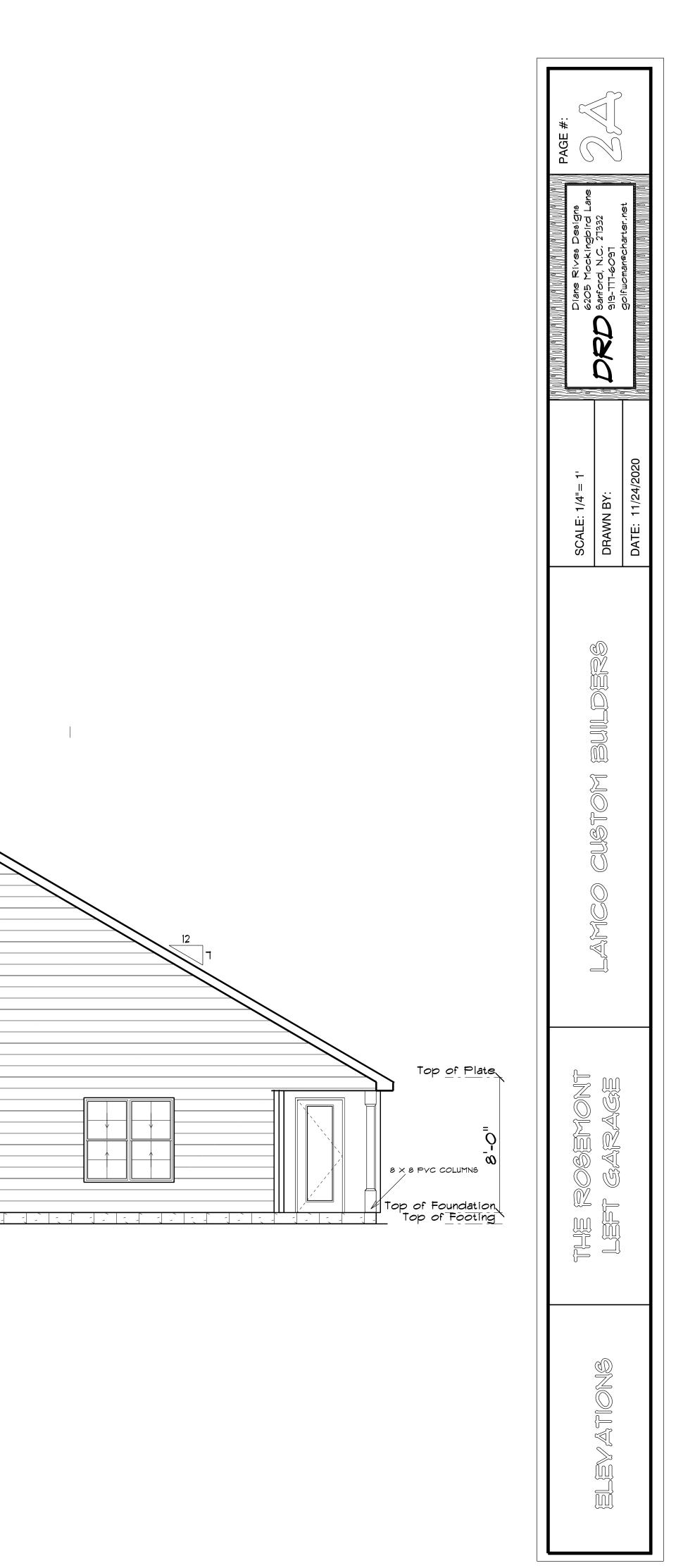


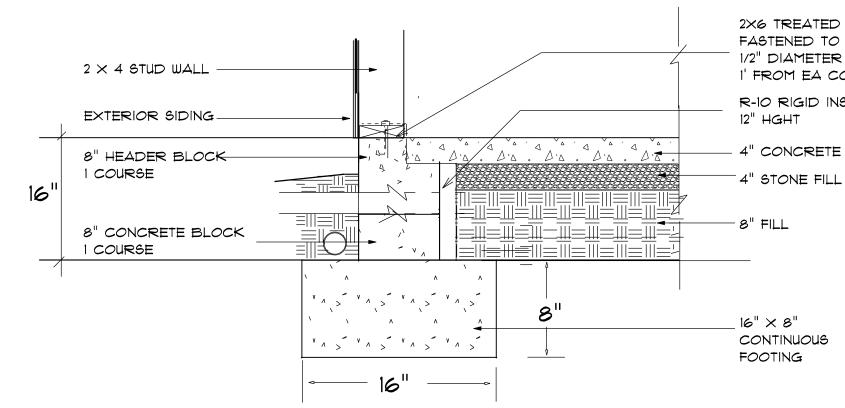




 $\mathbf{\wedge}$

SCALE: 1'=/4"

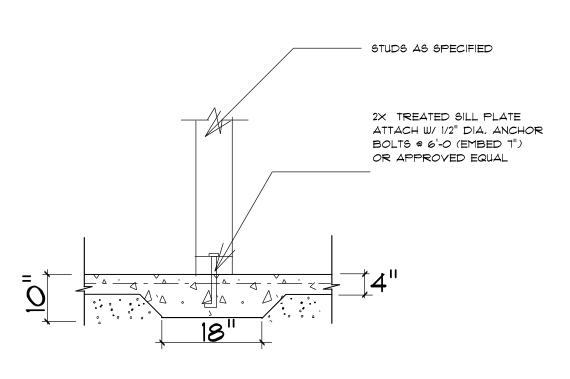




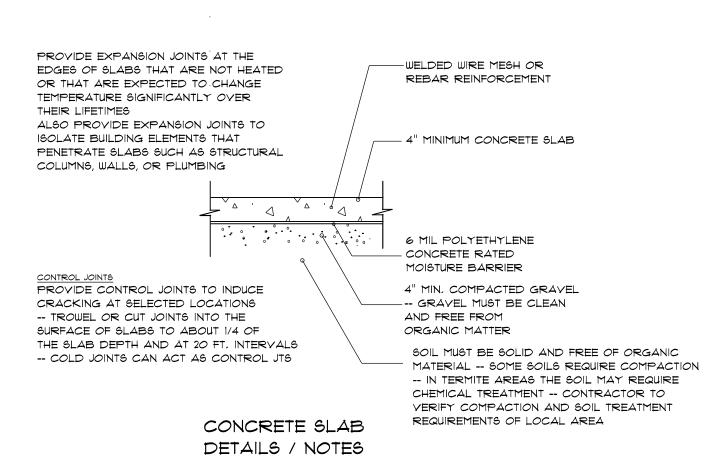
STEM WALL FOUNDATION Detail not to scale

//

//



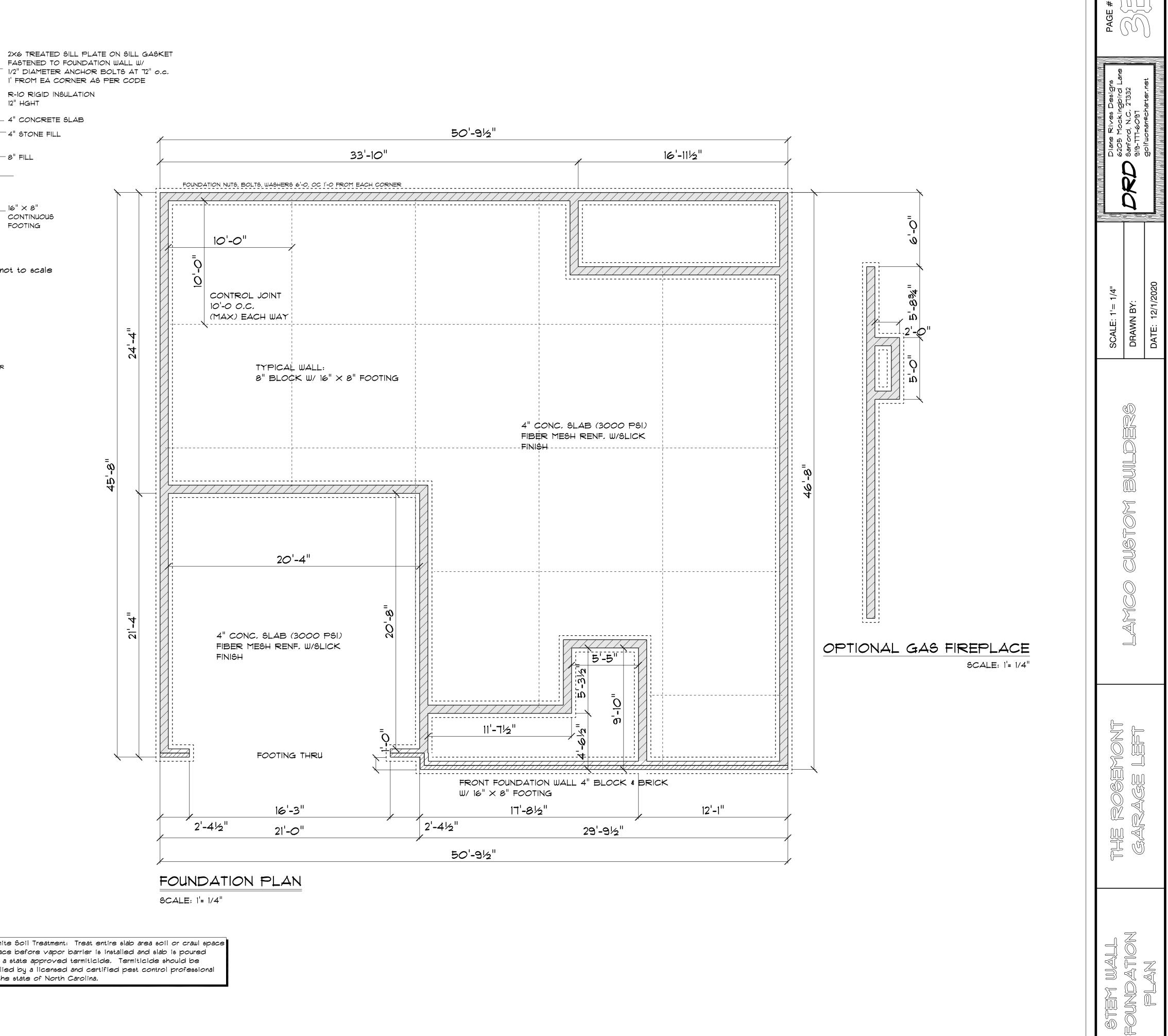
TYPICAL THICKENED SLAB



FOUNDATION NOTES: ALL FOOTINGS SHALL BEAR ON ORIGINAL UNDISTURBED SOIL. THE 28 DAY COMPRESSIVE STRENGTH OF ALL FOOTINGS IS 3000 PSI PROVIDE WATER PROOFING AND PERIMETER DRAINS AS REQUIRED. FOUNDATION CONCRETE MIX TO HAVE 1-1/2" MAX AGGREGATE SIZE, CONCRETE FILL MIX TO HAVE 1/2" MAX AGGREGATE SIZE, FOOTING WIDTHS ARE BASED ON A LOAD-BEARING SOIL CAPACITY OF 2000 PSI. PROVIDE 6 MIL POLY VAPOR BARRIER TO COVER GROUND SURFACE IN CRAWL SPACE ALL ANCHOR BOLTS TO BE 12" LONG, 1/2" DIA. A36 UNO ANCHOR BOLTS SHALL BE SPACE AT A MAX OF 6' OC AND NO MORE THAN 1' FROM EA CORNER.

Termite Soil Treatment: Treat entire slab area soil or crawl space surface before vapor barrier is installed and slab is poured with a state approved termiticide. Termiticide should be applied by a licensed and certified pest control professional by the state of North Carolina.

2×6 TREATED SILL PLATE ON SILL GASKET FASTENED TO FOUNDATION WALL W/



OPENING SCHEDULE

SIZE	COUNT	LIBRARY NAME	R.O. WIDTH	R.O. HEIGHT
2'-8" x 5'-0"	4	Window\Double Hung	32"	60-1/2"
2'-8" x 5'-0" Dbl	4	Window\Double Hung	64-1/2"	60-1/2"
2'-0" x 3'-0"	2	Window\Double Hung	24"	36"
4'-0" x 3'-0"	1	Window\Double Hung	48"	36"

GENERAL FRAMING NOTES:

ALL LUMBER IN CONTACT WITH CONCRETE OR MASONRY SHALL BE PRESSURE TREATED

FRAMING LUMBER SHALL BE SYP *2 GRADE AND/OR SPRUCE PINE FIR *1 AND/OR *2, KILN DRIED.

WHERE PRE-ENGINEERED JOISTS ARE USED, JOIST MANUFACTURER SHALL PROVIDE SHOP DRAWINGS, WHICH BEAR SEAL OF A N.C. ENGINEER.

STUDS AND JOISTS SHALL NOT BE CUT TO INSTALL PLUMBING OR WIRING WITHOUT ADDING METAL OR WOOD SIDE PANELS TO STRENGTHEN THE MEMBER TO ITS ORIGINAL CAPACITY.

NAIL MULTIPLE MEMBERS WITH 2 ROWS OF 160 NAILS STAGGERED 32" OC AN USE 3-160 NAILS 2" IN AT EACH END. DOUBLE ALL STUDS UNDER ROOF POST DOWNS UNO.

NAIL FLOOR JOISTS TO SILL PLATE WITH 80 TOE NAILS.

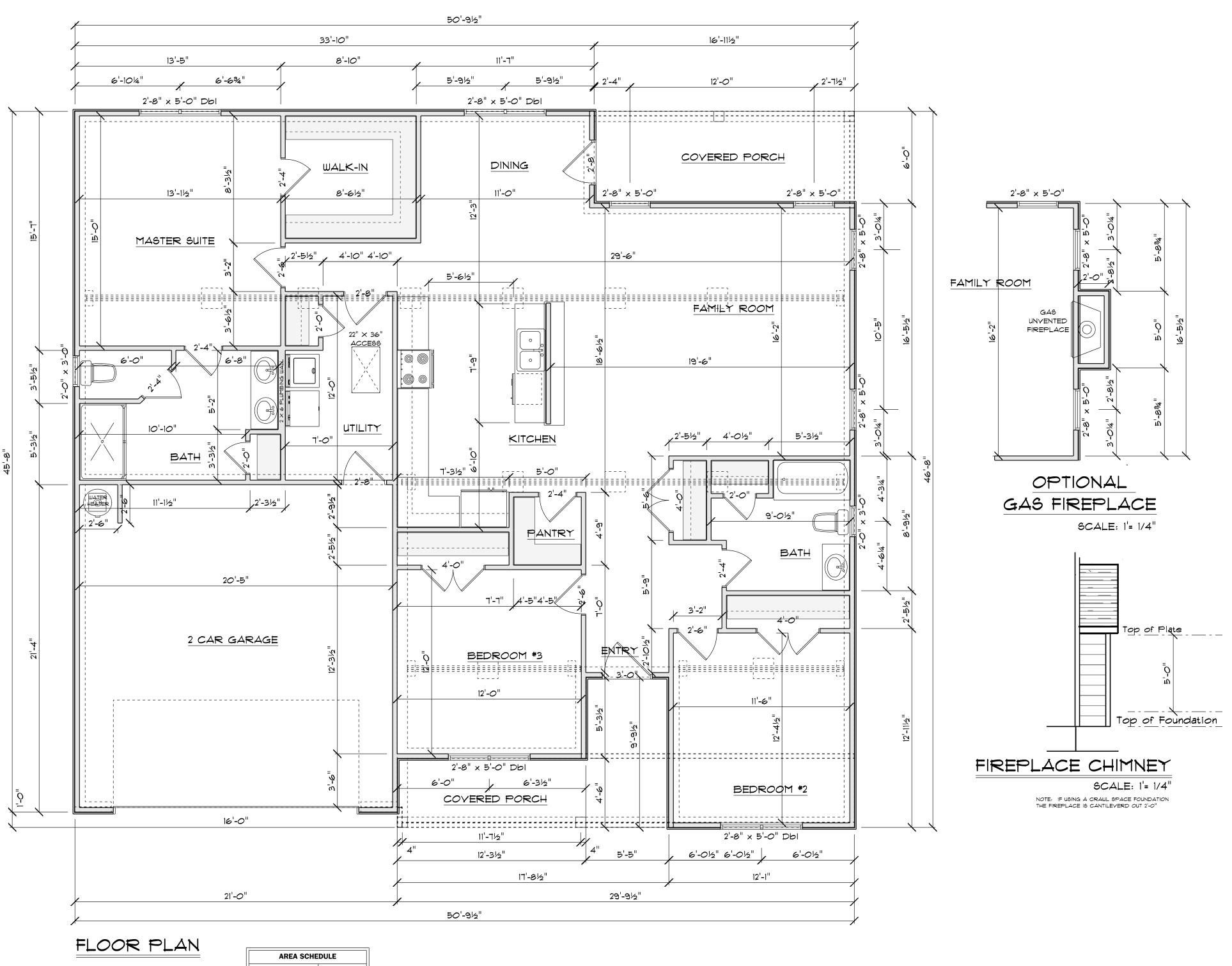
ALL EXPOSED FRAMING ON PORCHES AND DECKS SHALL BE PRESSURE TREATED.

PROVIDE WATERPROOFING AND DRAINS AS REQUIRED. ALL FRAMING TO BE 16" OC UNO. WALL FRAMING DIMENSIONS ARE BASED ON 2 X 4 STUDS UNO. DOUBLE STUDS UNDER ALL HEADERS.

LVL'S AND TJI'S TO BE SIZED BY OTHERS


EXTERIOR WALLS IN LIVING AREAS ARE 2 × 4

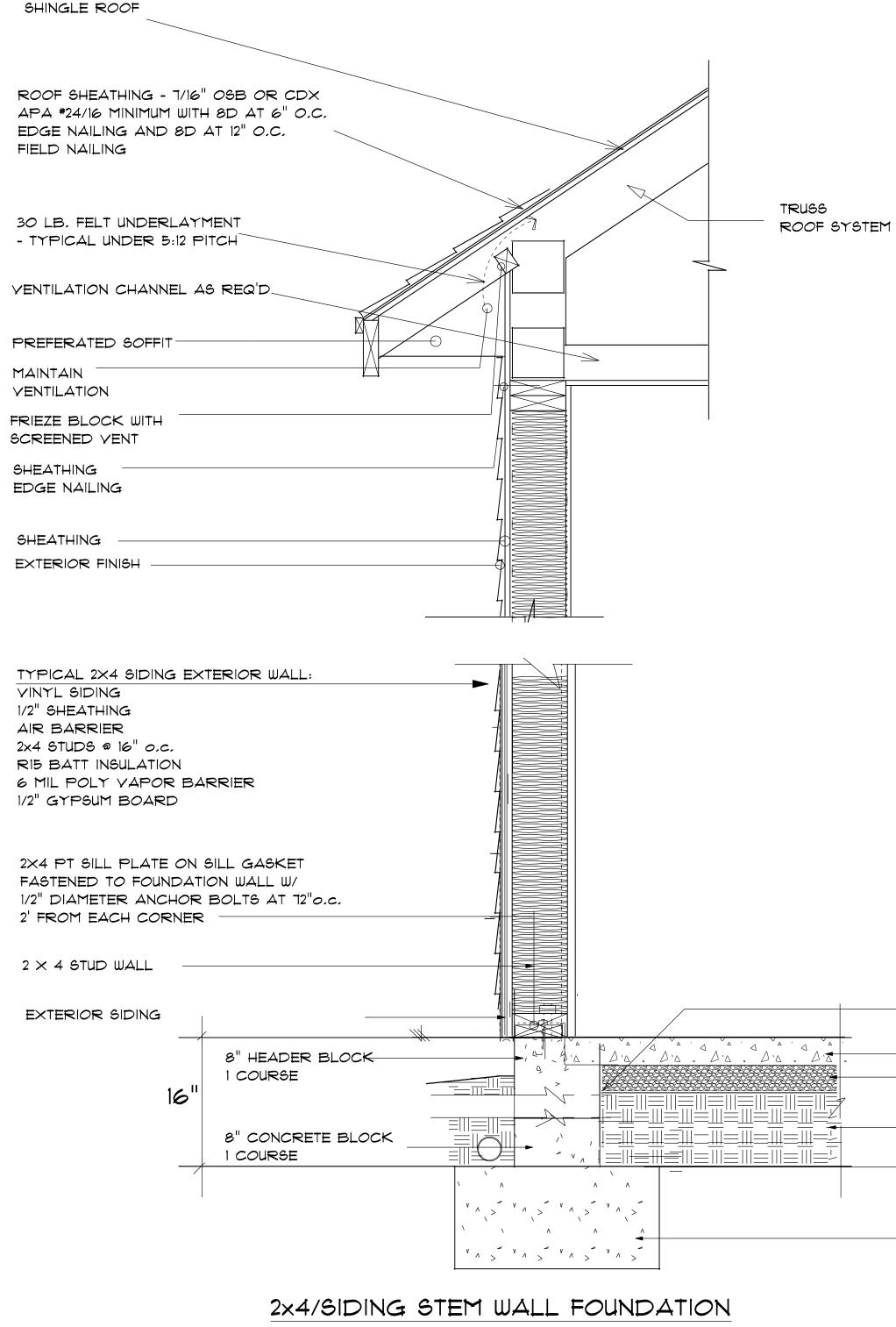
It is the sole responsibility of the Contractor and/or Builder to conform to all standards, provisions, requirements, methods of construction and uses of materials provided in buildings and/or structures as required by NC Uniform Building Code, Local Agencies and in accordance with good engineering practices. Verify all dimensions prior to construction.



SCALE: 1'= 1/4"

AREA SCHEDULE					
NAME	AREA				
Heated	1717.3 sq ft.				
Garage	447.0 sq ft.				
Front Covered Porch	109.6 sq ft.				
Rear Covered Porch	98.9 sq ft.				





not to scale

_ 16" × 8" CONTINUOUS FOOTING

R-10 RIGID INSULATION

- 4" CONCRETE SLAB

4" STONE FILL

12" HGHT

- 8" FILL

ROOF NOTES:

DESIGNED BY THE TRUSS MANUFACTURER.

DO NOT NOTCH OR DRILL TRUSS MEMBERS.

OF A N. C. REGISTERED ENGINEER.


TRUSSES, BRACINGS, BRIDGING AND CONNECTORS ARE TO BE

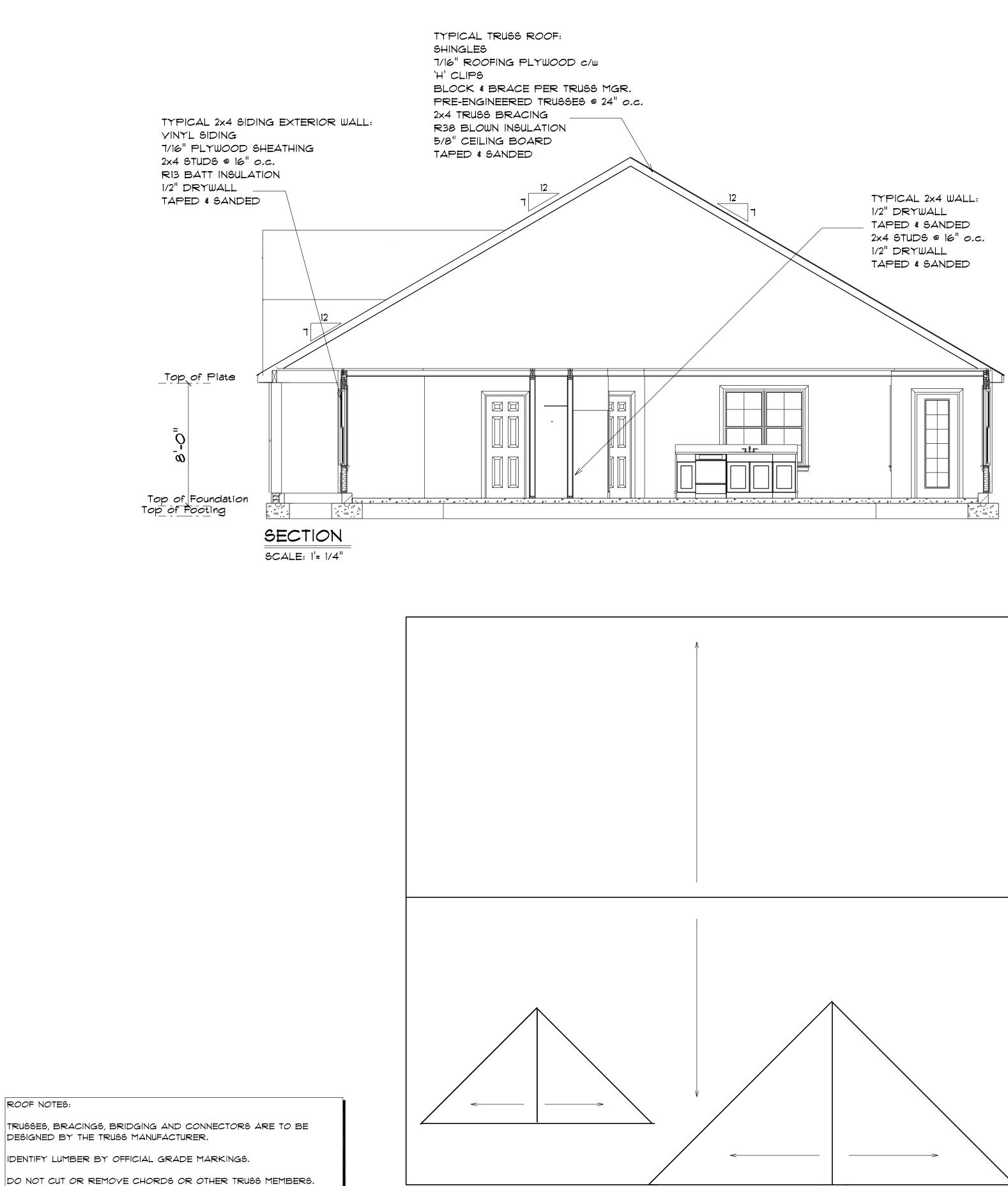
WHERE PRE-ENGINEERED ROOF TRUSSES ARE USED, TRUSS

MANUFACTURER SHALL PROVIDE SHOP DRAWINGS, WHICH BEAR SEAL

IDENTIFY LUMBER BY OFFICIAL GRADE MARKINGS.






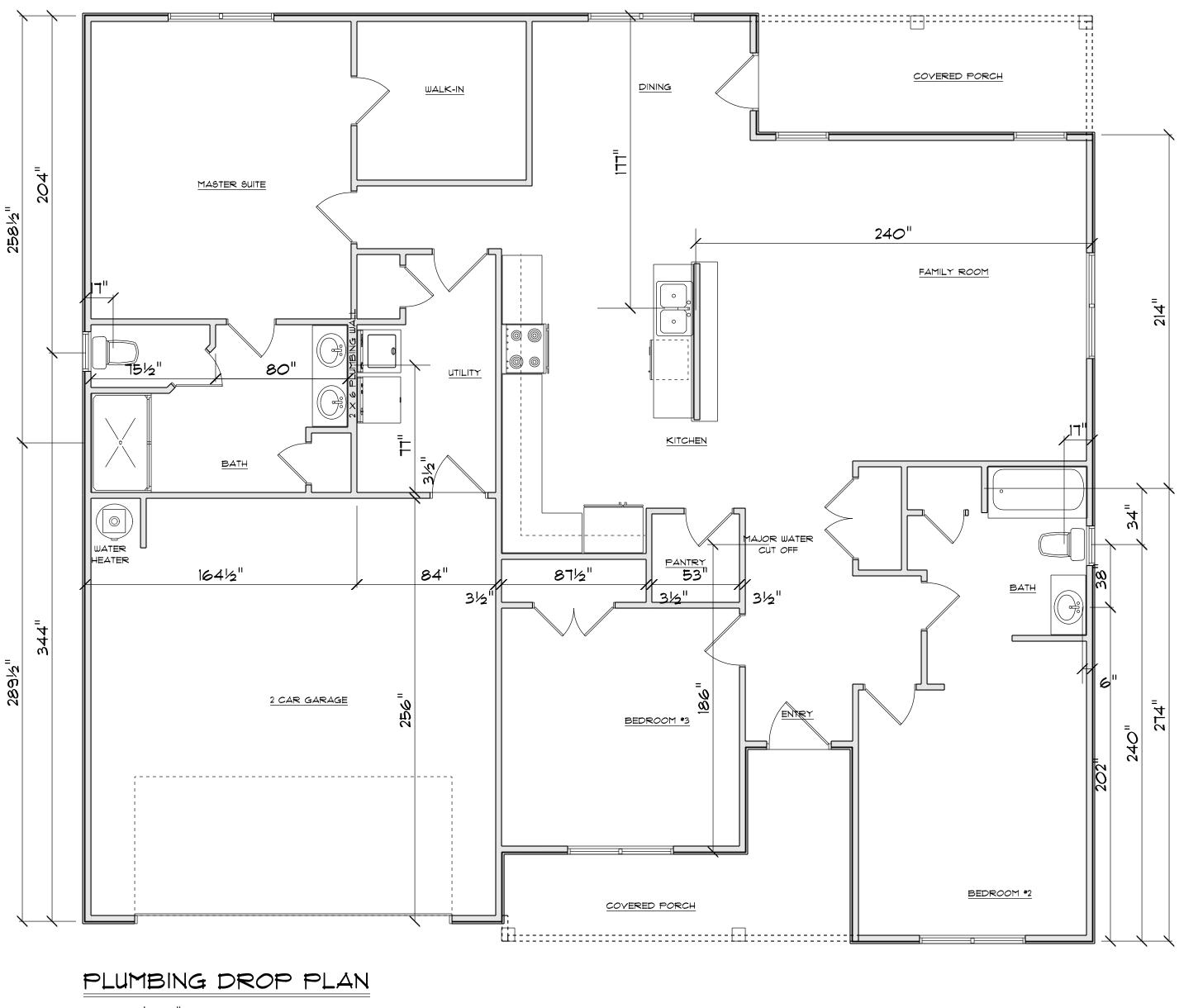


12" OH ALL 7/12 PITCH 9/12 PITCH SHED DORMER


ROOF PLAN

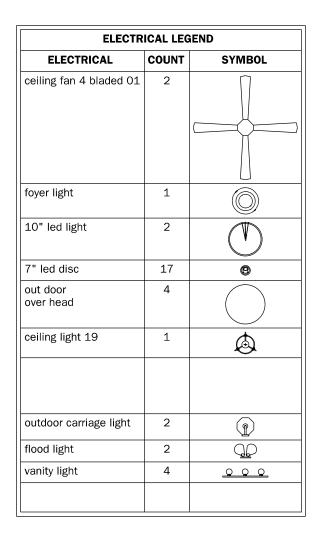
SCALE: 1'= 3/16"

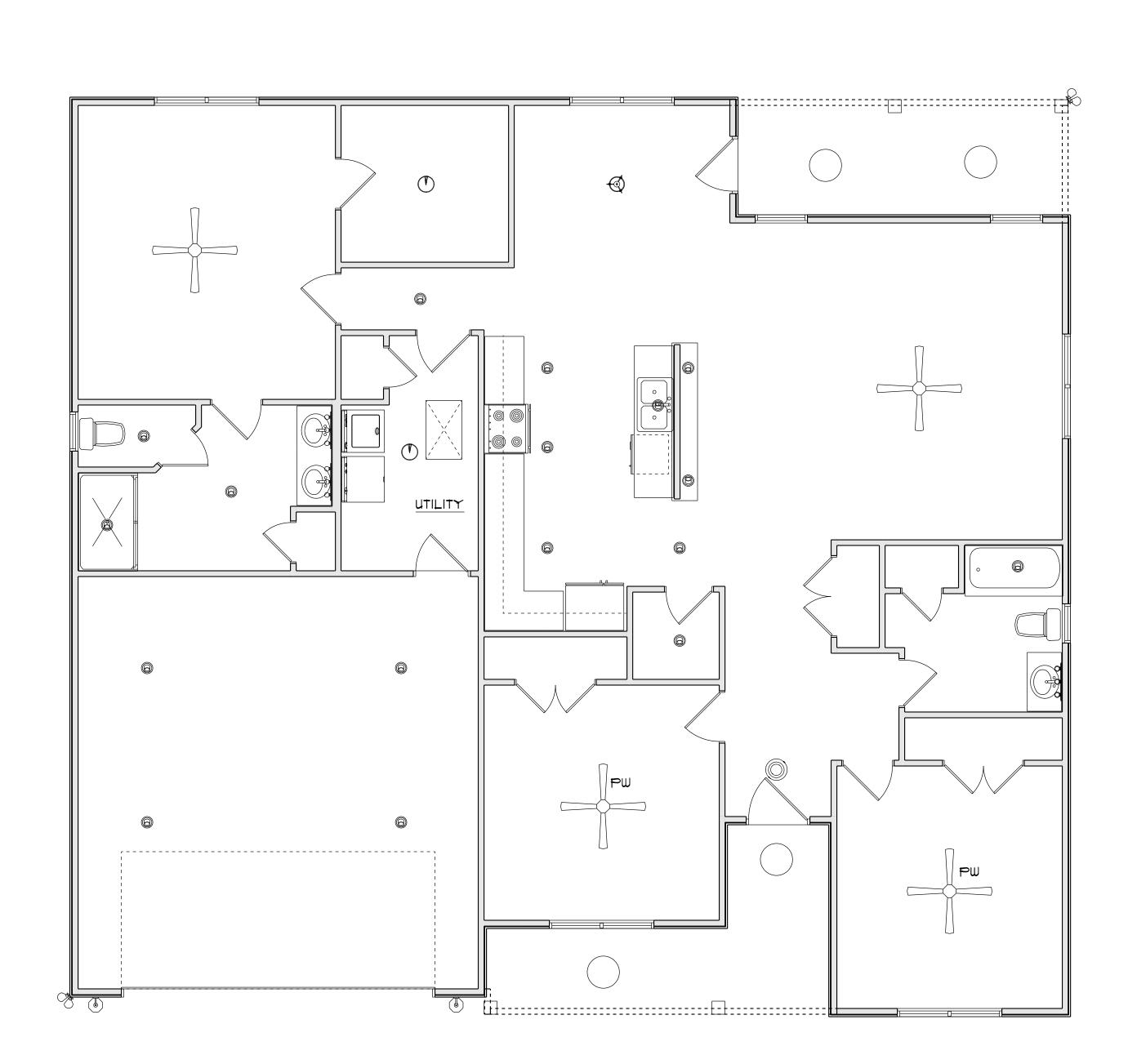


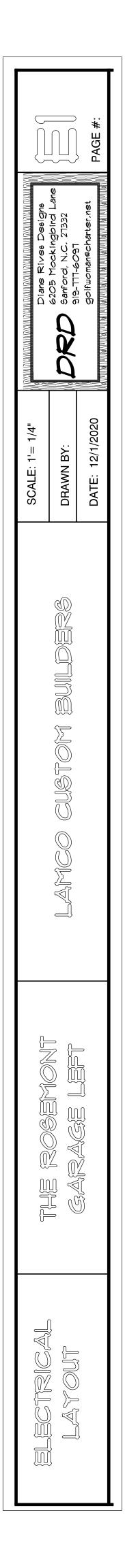


SCALE: 1'= 1/4"









SUCH AS PLUMBING OR DUCT DROPS.

