

## **Truss Placement Plan** SCALE: NTS

▲= Denotes Left End of Truss (Reference Engineered Truss Drawing)

Products						
PlotID	Length	Product	Plies	Net Qty	Fab Type	
PB1 (Dropped)	12' 0"	1-3/4"x 9-1/4" LVL Kerto-S	2	2	FF	
F.Room W.Hdr. (Dropped)	7' 0"	1-3/4"x 9-1/4" LVL Kerto-S	2	2	FF	
Sliding Door Hdr. (Dropped)	7' 0"	1-3/4"x 9-1/4" LVL Kerto-S	2	2	FF	
BM2 (Dropped)	6' 0"	1-3/4"x 9-1/4" LVL Kerto-S	2	2	FF	
PB2 (Dropped)	6' 0"	1-3/4"x 9-1/4" LVL Kerto-S	2	2	FF	
GDH (Dropped)	12' 0"	1-3/4"x 11-7/8" LVL Kerto-S	2	2	FF	
BM1 (Flush)	12' 0"	1-3/4"x 16" LVL Kerto-S	3	3	FF	

than 3,000 lbs. Unless Noted Otherwise.

All Truss Reactions are Less

-- Denotes Reaction Greater than 3,000 lbs. Reaction / # of Studs

LOAD CHART FOR JACK STUDS									
(045Fb ON 140AF5 R502 5(1) Å (b))									
MUMBER OF DIACK STUDG REQUIRE(DIRECTOR)  PEAGEN/STROER									
	α		rendere	α.	ì		ø		
ACTION 100	HEADER.		NOTES:	TUDS FOR		Not so	TERRET.		
GND 80,407 07 FU	MC DBTU		ENERGENCE (CL ALC	MEG B S		00 8 M	980/08 (4) PU		
1700	1		2550	1		3400	1		
3400	2		5100	2		6600	2		
5100	3		7650	3		10200	3		
6800	4		10200	4		13600	4		
8500	5		12750	5		17000	5		
10200	á		15300	6					
11900	7								
13600	8								
15300									

	BUILDER	Weaver Development	CITY / CO.	Spring Lake / Harnett	THIS These the bui
	JOB NAME	Lot 75 Thomas Farm	ADDRESS	Overhills Rd.	is resp the ove walls, a regard
	PLAN	Poplar Elev. C	MODEL	Floor	or onli Bearin prescr
	SEAL DATE	Seal Date	DATE REV.	/ /	foundathan 3
	QUOTE #	Quote #	DRAWN BY	Christine Shivy	specifi retaine
-	JOB#	J0721-4528	SALES REP.	Lenny Norris	Siç

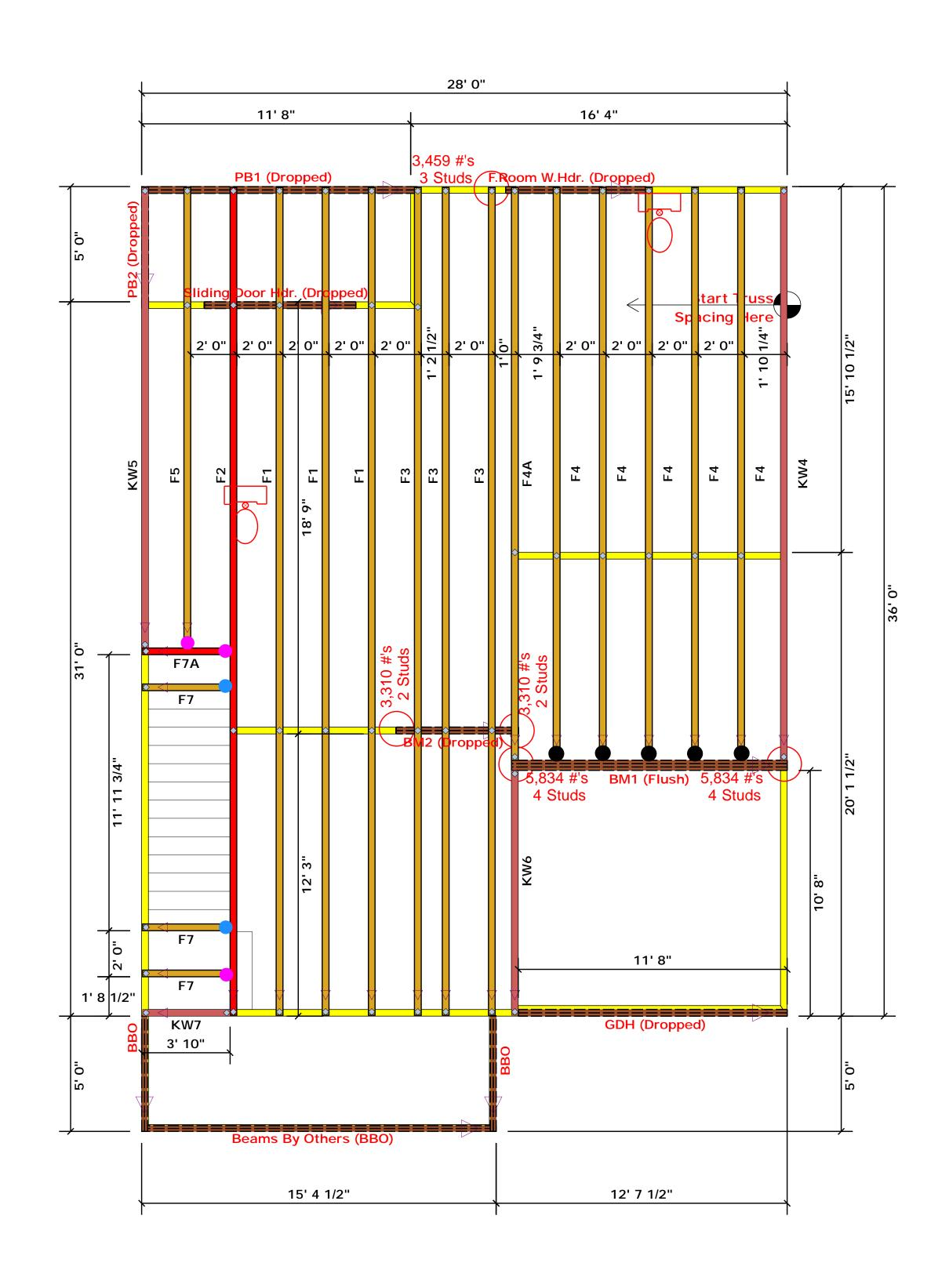


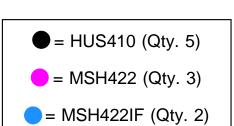
Christine Shivy

**Christine Shivy** 

соттесн **ROOF & FLOOR TRUSSES & BEAMS** Reilly Road Industrial Park

Fayetteville, N.C. 28309 Phone: (910) 864-8787 Fax: (910) 864-4444





## Truss Placement Plan SCALE: NTS

▲ = Denotes Left End of Truss

(Reference Engineered Truss Drawing)

Products						
PlotID	Length	Product	Plies	Net Qty	Fab Type	
PB1 (Dropped)	12' 0"	1-3/4"x 9-1/4" LVL Kerto-S	2	2	FF	
F.Room W.Hdr. (Dropped)	7' 0"	1-3/4"x 9-1/4" LVL Kerto-S	2	2	FF	
Sliding Door Hdr. (Dropped)	7' 0"	1-3/4"x 9-1/4" LVL Kerto-S	2	2	FF	
BM2 (Dropped)	6' 0"	1-3/4"x 9-1/4" LVL Kerto-S	2	2	FF	
PB2 (Dropped)	6' 0"	1-3/4"x 9-1/4" LVL Kerto-S	2	2	FF	
GDH (Dropped)	12' 0"	1-3/4"x 11-7/8" LVL Kerto-S	2	2	FF	
BM1 (Flush)	12' 0"	1-3/4"x 16" LVL Kerto-S	3	3	FF	

-- Denotes Reaction Greater than 3,000 lbs.

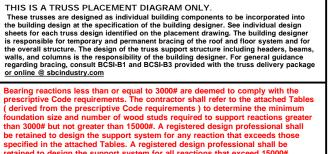
Reaction / # of Studs

All Truss Reactions are Less

than 3,000 lbs. Unless Noted Otherwise.

LO.				_	ACK STUD	5			
(DASEN ON 1 ABLES R502.5(1) & (6))									
NUMBER OF BACK STILES REQUIRED & CA EMB OF FEADER/FERDER									
CND REACTION (OT P.0)	SEC DISTURS FOR COMPANY HEADER		MOTENED BY OF THE	NEQ 15 STUDS FOR CITALY - EADER	END REACTION (3° 10)	REQ'D STUDS FOR (4) RIY HEADER			
1700	1		2550	1	3400	1			
3400	2		5100	2	6800	2			
5100	3		7650	3	10200	3			
6800	4		10200	4	13600	4			
8500	5		12750	5	17000	5			
10200	á		15300	6					
11900	7								
13600	8								
15300									

BUILDER		Weaver Development	CITY / CO.	Spring Lake / Harnett	THIS Thes the bu
il S	JOB NAME	Lot 75 Thomas Farm	ADDRESS	Overhills Rd.	is res the over walls,
(S)	PLAN	Poplar Elev. C	MODEL		or onl
	SEAL DATE	Seal Date	DATE REV.	/ /	( deri found than be re
	QUOTE #	Quote #	DRAWN BY	Christine Shivy	speci retair
_	JOB#	J0721-4528	SALES REP.	Lenny Norris	Si



Christine Shivy

**Christine Shivy** 

ROOF & FLOOR TRUSSES & BEAMS Reilly Road Industrial Park Fayetteville, N.C. 28309

Phone: (910) 864-8787 Fax: (910) 864-4444