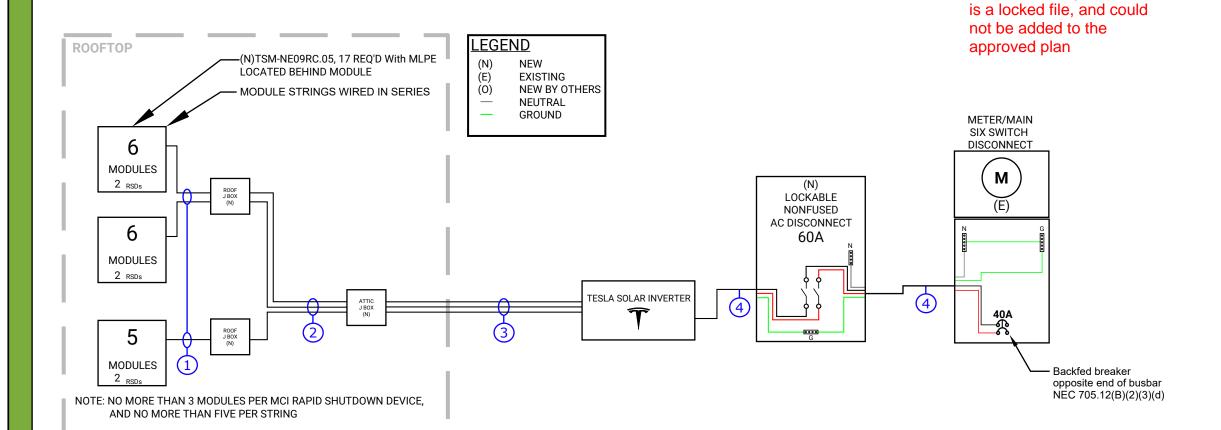
PANEL MODEL: TSM-NE09RC.05, QTY 17 REQ'D, 420W

INVERTER TYPE: 1538000-xx-y, QTY 1 REQ'D, 7600W, 240V

7.600 kW-AC/ 7.140 kW-DC



	WIRING SCHEDULE								
TAG	CONDUIT SIZE	CONDUCTOR	NEUTRAL	GROUND	NOTES				
1	NONE	10 AWG PV Wire	NONE	6 AWG Bare CU	(Mfg.supplied cabling within array)				
2	NONE	10/2 MC	NONE	10 AWG	J Box to Attic J Box				
3	3/4" EMT or EQUIV	10 AWG CU THWN-2	NONE	10 AWG CU THWN-2	Attic J box to Inverter				
4	1" PVC or EQUIV	8 AWG CU THWN-2	8 AWG CU THWN-2	10 AWG CU THWN-2	Inverter to Disconnect to MDP				

Min/Max Voltage (V):	Vmp/Voc (V):	Tk Vmp/Tk Voc (%/°C):	
38.79	42.8	-0.36	
55.74	50.9	-0.28	

Harnett

Additional info provided

MPPT Voltage Range	DC Voltage range	MPPT Min/Max	Absolute Min/Max	
60	60	2	2	
480	550	8	9	

PV LEAD	ELECTRICIAN		

SITE FLOOD PLANE: **ZONE X BFE: N/A**

CAPE **FEAR SOLAR SYSTEMS**

910 S. 2nd St. Wilmington, NC 28401 910-409-5533



GC LIC. NO.: 65677

ELEC. LIC. NO.: U-33321

LINE DIAGRAM

FORNAH SOLAR PROJECT 7.14 kW DC PV SYSTEM

183 Tun Tavern Dr, Cameron, NC 28326

REVISION LIST \triangle REV. DATE DESC.

February 27, 2025 DRAWN BY:

Sheet No.

E-01

GENERAL ELECTRICAL NOTES

- 1. Equipment shall be new unless otherwise noted.
- 2. Equipment shall be listed unless otherwise noted.
- 3. Equipment shall be installed providing adequate working space in compliance with NEC.
- 4. Copper conductors shall be used and shall have insulation rating 600v, 90°C unless otherwise noted.
- 5. Conductors shall be sized in accordance with the NEC and ampacity shall be derated for temperature increase, conduit fill & voltage drop.
- All conductors shall be installed in approved conduits. Conduits shall be adequately supported in accordance with the NEC.
- 7. AC Disconnect is optional, however it may be required by the utility.
- 8. Exposed non-current carrying metal parts shall be grounded in accordance with the NEC.
- 9. All work shall comply with the NEC and all applicable local electrical code requirements.
- 10. Contractor will provide labeling in accordance with the NEC, Article 110, 225, 690, and 705.

PV SYSTEM DISCONNECT/ COMBINER BOX BREAKER PANELS





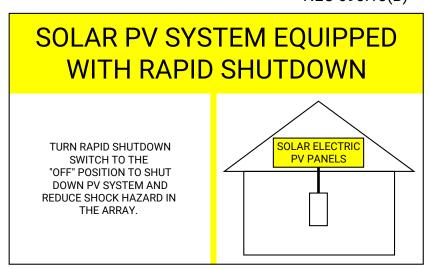
RAPID SHUTDOWN PV ARRAY

NEC 110.27(C) & OSHA 1910.145(f)(7)

SERVICE DISCONNECT

MAIN PHOTOVOLTAIC SYSTEM DISCONNECT

NEC 690.13(B)



IFC 605.11.3(1) & NEC 690.12(D)

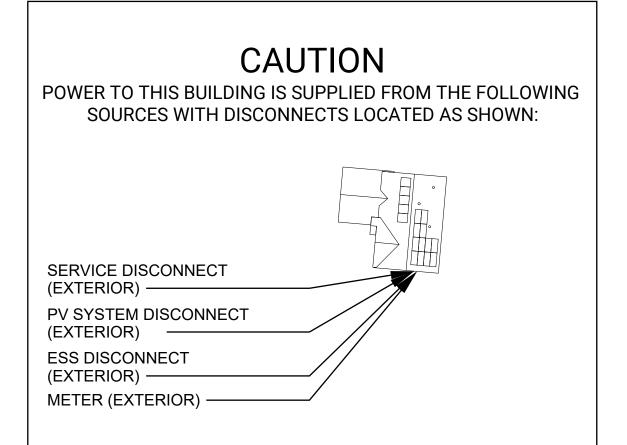


NEC 705.30(C) and NEC 690.59

EMT/CONDUIT RACEWAYS

NEC 690.31(D)(2)

PHOTOVOLTAIC POWER SOURCE



CAPE
FEAR
SOLAR SYSTEMS

910 S. 2nd St. Wilmington, NC 28401 910-409-5533



GC LIC. NO.: 65677 ELEC. LIC. NO.: U-33321

FORNAH SOLAR PROJECT

7.14 kW DC PV SYSTEM

Tun Tavern Dr, Cameron, NC 28326

STICKERS

REVISION LIST

REV. DATE DESC.

DATE: February 27, 2025

Sheet No.

DRAWN BY:

E-02