APPROVED

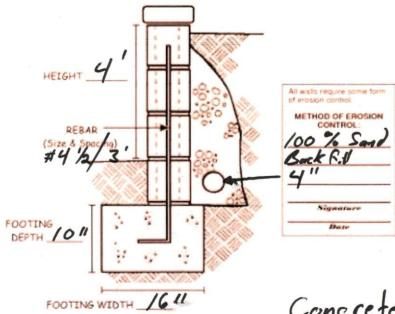
07/22/2020





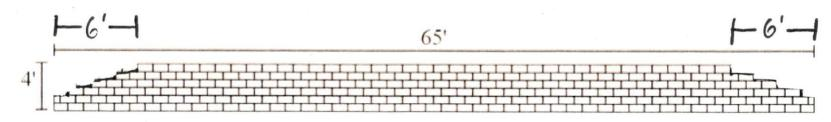
These walls may not exceed 4 feet in height, or they shall be designed by an NC Professional Engineer.

TYPICAL MASONRY RETAINING WALL DIAGRAM



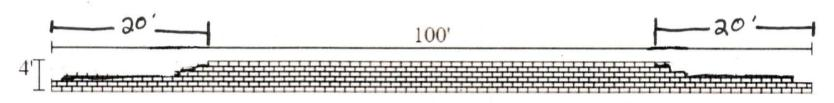
Concrete fill w/rebar

Installation Overview:



- 65' Wall Width
- 4' Wall Height

Installation Overview:



490.00 ft² Wall Area - 3∞

100' Wall Width

4' Wall Height