

ENLARGED RESTROOM ACCESORIES PLAN A4.03 | Scale 1/4"=1'-0"

TOILET ACCESSORIES (X) HAND DRYER B CHANGING TABLE - SEE NOTES 1 & 2 (HORIZONTAL TYPE) 36" GRAB BAR 18"x30" MIRROR (TILTED) - BOBRICK B-165 SEE NOTE #4 18"x30" MIRROR - BOBRICK B-165 SEE NOTE #4 TOILET PAPER DISPENSER, MOUNT BOTTOM SCA MODEL #66T @ +21 A.F.F. SANITARY NAPKIN/TAMPON DISPOSAL, MOUNT TOP SCA MODEL #B-254 @ +28" A.F.

> 2600 Maitland Center Parkway Suite #200 Maitland, FL 32751

P (407) 661-9100 F (407) 661-9101 c-p.com Florida Corporate Certificate #AA C000526

COPYRIGHT © 2021 - ALL REPORTS PLANS SPECIFICATIONS COMPUTE FILES, FIELD DATA, NOTES & OTHER DOCUMENTS ARE INSTRUMENTS OF SERVICE PREPARED BY: CUHACI PETERSON, (CP) AS INSTRUMENTS OF SERVICE REMAIN THE PROPERTY OF CP. CP SHALL RETAIN ALL COMMON LAW, STATUTORY, AND OTHER RESERVED RIGHTS, INCLUDING THE COPYRIGHT THERETO. ANY USE OR REPRODUCTION OF THIS DOCUMEN WITHOUT WRITTEN PERMISSION FROM CP IS A VIOLATION OF FEDERAL COPYRIGHT LAWS.

ARCHITECT/ENGINEER SEAL

12. EXISTING FIXTURES AND TOILET ACCESSORIES REMOVED FOR INSTALLATION OF PORCELAIN WALL TILE ARE TO BE INSTALLED PER ADA COMPLIANCE. MARCUS JAMES BOYLE

13. GRAB BARS SHALL BE MOUNTED TO SUPPORT A FORCE OF 250 LBS. APPLIED @ ANY POINT IN ANY DIRECTION. PROVIDE & INSTALL WOOD BLOCKING IN WALL @ NEW TILE OR USE BOBRICK "WING-IT" FASTENERS @ EXISTING TILE.

TOILET PARTITIONS SEE NOTE #6 & #7

N BATTERY POWERED FLUSHMASTER. SEE NOTE #9

MANUFACTURER'S INSTALLATION MANUAL, ALL BUILDING CODES, REGULATIONS

HAND DRYER ORDERING INFORMATION ORDER FROM: GEORGE SCOTT ASSOCIATES

THE CHANGING TABLE SHALL BE MOUNTED IN ACCORDANCE WITH THE

AND ORDINANCES RELATING TO CLEARANCE AND A.D.A. REGULATIONS. CHANGING TABLE MANUFACTURED BY: SAFE STRAP COMPANY, INC. 105 WEST DEWEY AVENUE, BUILDING D SUITE 410, WHARTON, NJ 07885 CONTACT: TOLL FREE 1-800-356-7796 "DIAPER-DEPOT BASIC BABY CHANGING STATION" MODEL #1301,

CONTACTS: CURTIS SCOTT (704)376-4775. ORDER RECESSED KIT FOR

NEW TOILET FIXTURES & SINKS TO BE "WHITE" COLORED.

BE MOUNTED @ 47" A.F.F. AND THE OTHER @ 59" A.F.F.

AT ALL TIMES. COORDINATE WITH CONSTRUCTION MANAGER.

MIRRORS BY: BOBRICK WASHROOM EQUIPMENT INC. -SEE SPECIFICATIONS.

EACH TOILET PARTITION DOOR SHALL RECEIVE 2 COAT HOOKS, ONE HOOK SHALL

EACH TOILET PARTITION DOOR SHALL HAVE A PULL HANDLE MOUNTED ON BOTH

ANY WORK IN RESTROOMS TO BE SCHEDULED TO ALLOW FOR AT LEAST ONE OPEN

10. WHEN UPDATING WALL TILES REMOVE EXISTING SANITARY NAPKIN DISPENSER

FROM WOMEN'S RESTROOM. REINSTALL AFTER NEW TILE WORK IS COMPLETE.

1. TOILET PAPER DISPENSER TO BE MOUNTED 48" A.F.F. AND 2'-6" OFF BACK WALL TO

K | SOAP DISPENSER (BY ECOLAB)

18" VERTICAL GRAB BAR

M HAND DRYER WALL GUARD

COLOR: POWDER GRAY. PHONE (973) 442-4623

SIDES OF THE DOOR @ 42" A.F.F. CAULK FIXTURES IN RESTROOMS.

CENTERLINE OF OUTLET OF DISPENSER.

14. PROVIDE LAVATORIES IN RESTROOMS WITH TRAP AND RISER INSULATION KIT. 15. WHEN BUILDING NEW WALLS, PROVIDE R-11 BATT SOUND INSULATION IN WALLS AND ABOVE CEILING IN RESTROOMS. COORDINATE WITH PARTITION TYPES. INSTALL INSULATION ABOVE CEILING IN EXISTING CONDITIONS, IF NOT EXISTING.

16. TOILET PARTITIONS BY: AMERICAN SANITARY CORPORATION, STAINLESS STEEL TYP.

7. BATTERY POWERED AUTOMATIC FLUSH VALVE G2 OPTIMA PLUS BY SLOAN. SEE PLUMBING DWGS.

18. REMOVE AS NECESSARY FIXTURES AND ACCESSORIES. GC TO STORE FOR REUSE, COORDINATE REUSE OF ITEMS WITH CONSTRUCTION MANAGER. 19. SEE PLAN DETAIL 2 &3 /A4.03 & ELEVATIONS FOR LOCATION OF RELOCATED ITEMS.

COORDINATE W/ PLBG. & ELEC. DRWGS. 20. ALL NEW / RELOCATED FIXTURES & ACCESSORIES TO BE MOUNTED TO MEET ADA STANDARDS.

04/14/2023 ARCHITECT

NC 16078

CONSULTANT

FOOD 鴉 LION

2110 EXECUTIVE DRIVE SALISBURY, NC 28145 PH: 704-633-8250 FX: 704-636-4940

REVISION / ISSUE HISTORY REVISION / ISSUE NAME 04/14/2023 | PERMIT PROJECT NO DRAWN BY 2220380

PERMIT SUB DATE CHECKED BY RD 04/14/2023

FOOD LION STORE #2594

3260 RAY ROAD SPRING LAKE, NC 28390 2594FLMK23

CLIENT

PROJECT

FOOD LION

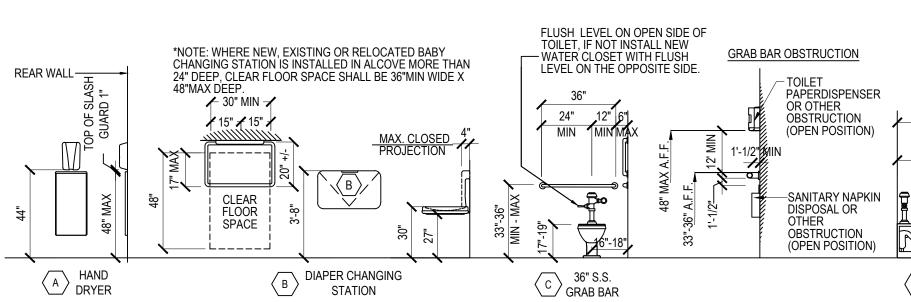
2110 EXECUTIVE DRIVE SALISBURY, NC 28145 PH: 704-633-8250 F: 704-636-5940

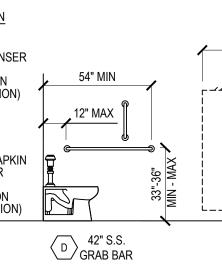
SHEET TITLE

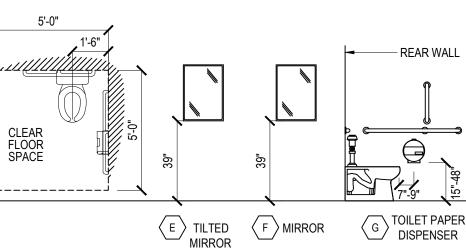
ENLARGED RESTROOM PLAN & DETAILS

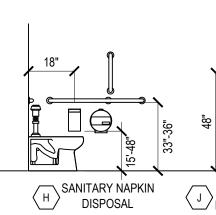
SHEET NO 2594A4.03_00

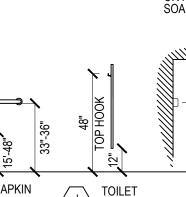
A4.03



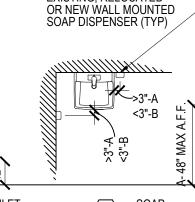


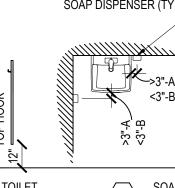


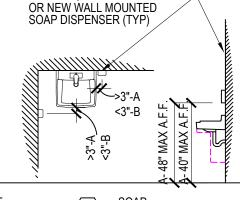




PARTITION





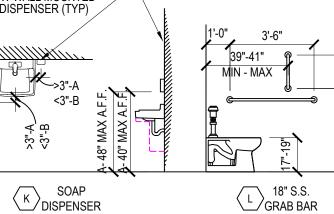


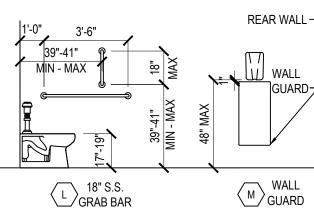
PROVIDE (1) SIGN PER RESTROOM MOUNTED ON WALL ADJACENT TO LATCH SIDE

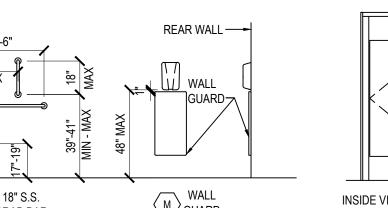
OF DOOR, CLEAR OF DOOR SWING. SIGN TO HAVE RAISED LETTERS AND GRADE 2

BRAILLE CHARACTERS AND PICTORIAL SYMBOL OF ACCESSIBILITY. MOUNT SIGN

60" TO CENTERLINE A.F.F. SIGN SIZE 8"X8" COLOR: WHITE WITH BLUE CHARACTERS







ACCESSORIES

MAINTAIN AS IS

RELOCATED

RELOCATED

MAINTAIN AS IS

MAINTAIN AS IS

MAINTAIN AS IS

RESTROOM GENERAL NOTES:

PROVIDE (2) COAT HOOKS ON INTERIOR SIDE OF PARTITION MOUNT (1) AT 47" AFF AND (1) AT 59" MOUNT COAT HOOKS WITH FACTORY PROVIDED THRU-BOLTS (TYPICAL). NOTE: WHEN PARTITION DOOR SWINGS INWARD, UPPER COAT HOOK SHALL INCLUDE DOOR STOP

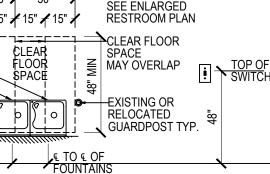
INSIDE VIEW OF STALL DOOR

COAT HOOK MOUNTING DETAIL A4.03 Scale 1/4"=1'-0"

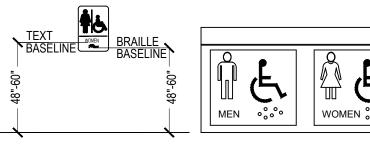
ALL NEW/EXISTING/RELOCATED PLUMBING FIXTURES, GRAB BARS AND ACCESSORIES INTENDED FOR HANDICAP ACCESSIBLE USE SHALL BE INSTALLED/REINSTALLED PER CLEARANCES AND MOUNTING HEIGHTS INDICATED IN THESE TYPICAL HANDICAP DETAILS. ANY CLEARANCES OR MOUNTING HEIGHTS NOT SHOWN IN THE TYPICAL HANDICAP DETAILS SHALL BE INSTALLED/REINSTALLED PER THE RESTROOM ELEVATIONS SHOWN ON THIS SHEET.

HI-LOW ACCESSIBLE DRINKING

VARIES PER & TO & OF FOUNTAIN DIMENTIONS MIN. CLR. KNEE CL. 15"-18"



LIGHT SWITCH





ADA RESTROOM SIGNAGE A4.03 Scale 1/4"=1'-0"

PLUMBING FIXTURE MOUNTING HEIGHTS A4.03 | Scale 1/4"=1'-0"

RESTROOM ACCESSORIES & MOUNTED HEIGHTS

* USE HANDICAP HEIGHT UNLESS THERE ARE TWO URINALS, THEN

ONE AT EACH HEIGHT.

* WHEN NEW, EXISTING OR RELOCATED URINAL IS INSTALLED IN ALCOVE MORE THAN 24" DEEP, CLEAR FLOOR SPACE SHALL BE 36"MIN WIDE X 48"MAX DEEP.

2'-6"

A4.03 Scale 1/4"=1'-0"

ACCESSIBLE

LAVATORY

KNEE CL. 8" 6" TOE CL.

BURN PROTECTION NOTE: WATER SUPPLY AND DRAINPIPES

UNDER LAVATORY TO BE INSULATED. PROVIDE ADA

COMPLIANT PIPE WRAP INSULATION.